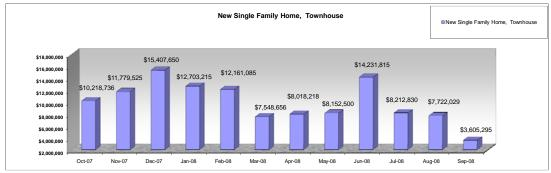
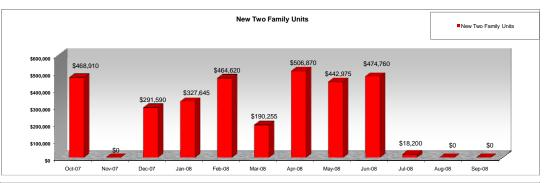
MIAMI DADE COUNTY BUILDING DEPARTMENT

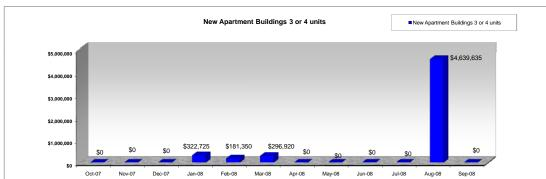
Estimated Value of Construction for New, Single and Multi Family Homes

Fiscal Year 2007-2008

	Oct-07 #of Estimated Cost # of #				Nov-07			Dec-07			Jan-08			Feb-08			Mar-08		Apr-08			May-08			Jun-08			Jul-08			Aug-08			Sep-08			VIII
	#of bldg	Estimated Cost	# of Units	#of bldg		# of Units	#of bldg	Estimated Cost	# of Units		Estimated Cost		#of bldg	Estimated Cost	# of Units	#of bldg	Estimated Cost	# of Units	#of bldg	Estimated Cost	# of Units	#of bldg	Estimated Cost	# of Units	#of bldg	Louinated ooot		#of bldg	Estimated Cost	# of Units	#of bldg	Estimated Cost	# of Units	#01 bldg	Estimated Cost	# of Units	YTD
New Single Family Home, Townhouse	85	\$10,218,736	85	95	\$11,779,525	95	95	\$15,407,650	95	75	\$12,703,215	75	73	\$12,161,085	73	54	\$7,548,656	54	58	\$8,018,218	58	58	\$8,152,500	58	91	\$14,231,815	91	63	\$8,212,830	63	45	\$7,722,029	45	43	\$3,605,295	43	\$119,761,554
New Two Family Units	8	\$468,910	16	0	\$0	0	2	\$291,590	4	1	\$327.645	2	3	\$464,620	6	1	\$190,255	3	3	\$506,870	6	3	\$442.975	6		\$474.760	2	1	\$18,200	2	0	***	0	0	en	0	\$3,185,825
New Apartment Buildings 3 or 4 units		φ400,310																		\$300,070																	
New Apartment Buildings 5 or more units	U	\$0	0	0	\$0	U	U	\$0		1	\$322,725	3	1	\$181,350	4	1	\$296,920	4	0	\$0	0	0	\$0	0	0	\$0	0	0	\$0	0	3	\$4,639,635	72	0	\$0	0	\$5,440,630
Total Per Month:	1	\$4,997	5	2	\$4,976,660	44	1	\$127,845	5	1	\$1,251,965	11	1	\$16,277,495	123	1	\$3,211,130	5	0	\$0	0	0	\$0	0	4	\$93,524	20	1	\$20,000	5	3	\$5,034,594	66	2	\$20,711	10	\$31,018,921
	94	\$10,692,643	106	97	\$16,756,185	139	98	\$15,827,085	104	78	\$14,605,550	91	78	\$29,084,550	206	57	\$11,246,961	65	61	\$8,525,088	64	61	\$8,595,475	64	96	\$14,800,099	113	65	\$8,251,030	70	51	\$17,396,258	183	45	\$3,626,006	53	\$159,406,930









10/162339