MIAMI-DADE COUNTY

BUILDING DEPARTMENT

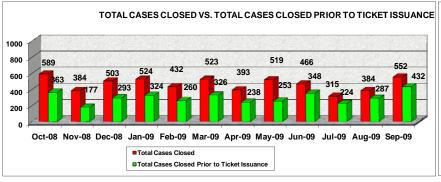
Business Plan

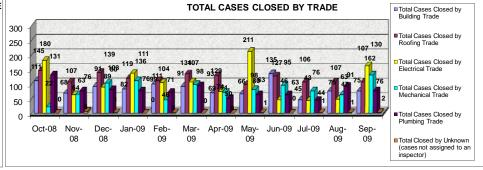
BUILDING CODE VIOLATIONS CLOSED

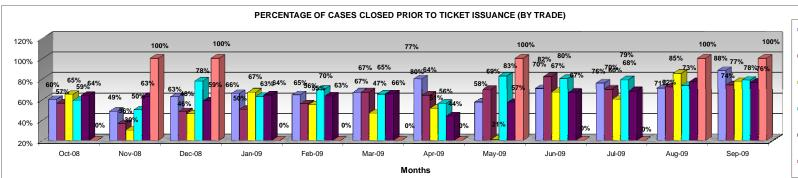
FY 2008-2009

From October 2008 to September 2009

1 Tom October 2000 to deptember 2000													
	Oct-08	Nov-08	Dec-08	Jan-09	Feb-09	Mar-09	Apr-09	May-09	Jun-09	Jul-09	Aug-09	Sep-09	TOTAL
Total Cases Closed by Building Trade	111	68	91	82	99	91	69	66	135	45	75	75	1007
Total Cases Closed by Roofing Trade	145	107	139	119	111	134	129	98	127	106	107	107	1429
Total Cases Closed by Electrical Trade	180	63	89	136	104	107	74	211	46	43	47	162	1262
Total Cases Closed by Mechanical Trade	22	64	103	111	46	98	71	80	95	76	63	130	959
Total Cases Closed by Plumbing Trade	131	76	80	76	71	93	50	63	63	44	91	76	914
Total Closed by Unknown (cases not assigned to an inspector)	0	6	1	0	1	0	0	1	0	1	1	2	13
Total Cases Closed	589	384	503	524	432	523	393	519	466	315	384	552	5584
Cases Closed Prior to Ticket Issuance - Building Trade	67	33	57	54	64	61	55	38	95	34	53	66	677
Cases Closed Prior to Ticket Issuance - Roofing Trade	82	39	67	60	62	90	83	68	104	74	77	79	885
Cases Closed Prior to Ticket Issuance - Electrical Trade	117	19	41	91	57	50	38	44	31	26	40	125	679
Cases Closed Prior to Ticket Issuance - Mechanical Trade	13	32	80	70	32	64	40	66	76	60	46	102	681
Cases Closed Prior to Ticket Issuance - Plumbing Trade	84	48	47	49	45	61	22	36	42	30	70	58	592
Cases Closed by Unknown Prior to Ticket Isuance (cases not assigned to an inspector)	0	6	1	0	0	0	0	1	0	0	1	2	11
Total Cases Closed Prior to Ticket Issuance	363	177	293	324	260	326	238	253	348	224	287	432	3525
Percentage of Cases Closed Prior to Ticket - Building Trade	60%	49%	63%	66%	65%	67%	80%	58%	70%	76%	71%	88%	67%
Percentage of Cases Closed Prior to Ticket - Roofing Trade	57%	36%	48%	50%	56%	67%	64%	69%	82%	70%	72%	74%	62%
Percentage of Cases Closed Prior to Ticket - Electrical Tarde	65%	30%	46%	67%	55%	47%	51%	21%	67%	60%	85%	77%	54%
Percentage of Cases Closed Prior to Ticket - Mechanical Trade	59%	50%	78%	63%	70%	65%	56%	83%	80%	79%	73%	78%	71%
Percentage of Cases Closed Prior to Ticket - Plumbing Trade	64%	63%	59%	64%	63%	66%	44%	57%	67%	68%	77%	76%	65%
Percentage of Cases Closed Prior to Ticket - Unknown Trade	0%	100%	100%	0%	0%	0%	0%	100%	0%	0%	100%	100%	85%
Percentage of Cases Closed Prior to Ticket	61.63%	46.09%	58.25%	61.83%	60.19%	62.33%	60.56%	48.75%	74.68%	71.11%	74.74%	78.26%	63.13%







■Percentage of Cases Closed Prior to Ticket - Building Trade

■Percentage of Cases Closed Prior to Ticket Roofing Trade

■Percentage of Cases Closed Prior to Tick Electrical Tarde

■Percentage of Cases Closed Prior to Ticket Mechanical Trade

■Percentage of Cases Closed Prior to Ticket - Plumbing Trade

■Percentage of Cases Closed Prior to Ticket -Unknown Trade