MIAMI-DADE COUNTY

BUILDING AND NEIGHBORHOOD COMPLIANCE DEPARTMENT PERMITS ISSUED

FY 2009-2010

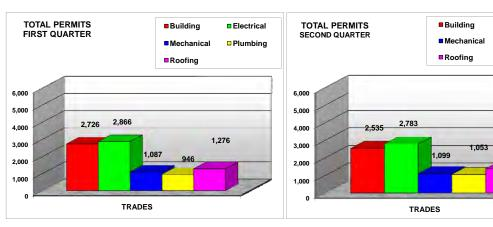
From October 2009 to September 2010

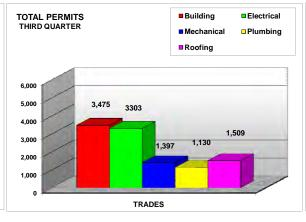
	FIRST QUARTER	SECOND QUARTER	THIRD QUARTER	FOURTH QUARTER
TRADES	TOTAL	TOTAL	TOTAL	TOTAL
Building	2,726	2,535	3,475	3,233
Electrical	2,866	2,783	3303	3,403
Mechanical	1,087	1,099	1,397	1,606
Plumbing	946	1,053	1,130	1,182
Roofing	1,276	1,369	1,509	1,235
TOTAL	8,901	8,839	10,814	10,659

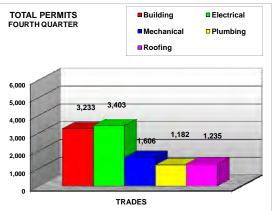
Electrical

Plumbing

1,369







^{*} Total number of Inspections may vary from monthly reports due to modification of results dates