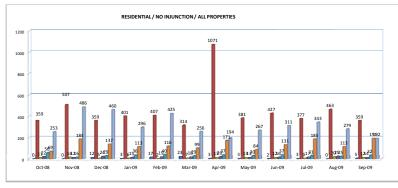

MIAMI-DADE COUNTY BUILDING DEPARTMENT

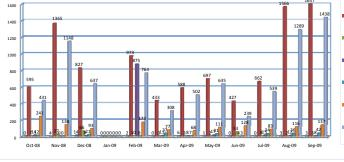
UNSAFE STRUCTURES MEASURES Fiscal Year 2008-2009

UN	SAFE SI	IKU	CIUNES	IVIE	ASURE	3 FIS	cal Year	2006	-2009					_			_							
RESIDENTIAL NO INJUNCTION (ALL PROPERTIES)	Oct-08		Nov-08		Dec-08		Jan-09	Fel	b-09	٨	Mar-09		Apr-09	May-09		Jun-09		Jul-09		Aug-09	Sep-0)	YTD TOTAL	
Average Number of Days from Intake (open date) to Initial Inspection Request (act. 110) / # of cases	0	5	0	6	12	12	3 8	8 1	17 1	0	23	19	3 7	3	11	2	11	3	9	0 5	5	10	8	113
Average Number of Days from Initial Inspection Request (act. 110) to Closing Cases closed	359	5	507	6	359	12	401 8	8 4	07 1	0	314	19	1071 7	381	11	427	11	377	9	463 5	359	10	425	113
Average Number of Days from Initial Inspection Request (act. 110) to Initial Assessment (act. 107) / # of cases	11	5	16	6	5	8	6 8		2 :	R	7	15	13 5	13	10	12	11	5	7	20 5	12	10	10	90
Average Number of Days from Initial Assessment (act. 107) to Title Search (act. N5) / # of cases	22	3	12	0	24	-	15 6		19	-	18	13	20 5	13	0	16	10	17		25 5	14	10	17	90
Average Number of Days from Title Search (act. N5) to NOV Mailed (act.119) / # of cases	56	3	16	2	29	5	36 6	_	40	-	29	13	37 5		2	37	2	31		25 5	32	10	33	70
Average Number of Days from NOV Mailed (act.119) to Hearing (act. 66/52B) / # of cases	69	4	184	4	137	5	113 (16	5	99	13	171 4		8	131	7	185	5	113 5	191	7	128	73
Average Number of Days from Hearing (act. 66/52B) to Case Closed / # of cases	253	4	486	4	460	5	296		25	5	256	13	194 4	267	8	311	7	343	5	279 5	192	7	302	72
Average number of Days from Hearing (act. 00/32b) to case closed / # of cases	Oct-08	-		, ,		3				,		13			٥		<u> </u>		3	<u>'</u>				//3
RESIDENTIAL WITH INJUNCTION (ALL PROPERTIES)			Nov-08		Dec-08	,	Jan-09		b-09	^	far-09		Apr-09	May-09		Jun-09		Jul-09	-	Aug-09	Sep-0	\Box	YTD TOTAL	<u> </u>
Average Number of Days from Intake (open date) to Initial Inspection Request (act. 110) / # of cases	0	3	4	3	14	3	0 (_	2	6	0	2	6 1	1	3	0	1	0	2	3 4	3	- 6	3	34
Average Number of Days from Initial Inspection Request (act. 110) to Closing Cases closed	595	3	1365	3	827	3	0 (0 9	73	6	433	2	588 1	697	3	427	1	662	2	1566 4	1637	- 6	1047	34
Average Number of Days from Initial Inspection Request (act. 110) to Initial Assessment (act. 107) / # of cases	7	3	27	2	66	3	0 0		10	6	0	2	3 1	2	3	53	1	8	2	2 3	3	5	14	31
Average Number of Days from Initial Assessment (act. 107) to Title Search (act. N5) / # of cases	14	1	0	_		1	0 (75		11	2	8 1	_	1	4	1	15	4	12 1		ارٌ 🗕	89	44
Average Number of Days from Title Search (act. N5) to NOV Mailed (act.119) / # of cases	12	1	0	0	21	1	0 (0		37	2	7 1		1	3	1	34	1	36 1	42	+++	26	10
		Ť.		1		Ħ				1		-			+		Ħ					+		10
Average Number of Days from NOV Mailed (act.119) to Hearing (act. 66/52B) / # of cases	241	2	138	3	93	3	0 (73	b	77	2	68 1	111	2	128	1	83	2	116 3	137	6	133	31
Average Number of Days from Hearing (act. 66/52B) to Case Closed / # of cases	431	2	1148	3	637	3	0 (64	b	308	2	502 1	635	2	239	1	539	2	1289 4	1438		884 VTD	32
RESIDENTIAL NO INJUNCTION (EXCLUDING COUNTY PROPERTIES)	Oct-08	T	Nov-08	7	Dec-08	,	Jan-09	ret	b-09		Mar-09	7	Apr-09	May-09		Jun-09		Jul-09	-	Aug-09	Sep-0	=	YTD TOTAL	<u>- </u>
Average Number of Days from Intake (open date) to Initial Inspection Request (act. 110) / # of cases	0	5	0	6	12	12	3 8	8 1	17 1	0	23	19	3 7	3	11	2	11	3	9	0 5	5	10	8	113
Average Number of Days from Initial Inspection Request (act. 110) to Closing Cases closed	359	5	507	6	359	12	401 8	8 4	07 1	0	314	19	1071 7	381	11	427	11	377	9	463 5	359	10	425	113
A																								
Average Number of Days from Initial Inspection Request (act. 110) to Initial Assessment (act. 107) / # of cases	11	5	16	6	5	8	6 8	8 :	2	В	7	15	13 5	13	10	12	11	5	7	20 5	12	10	10	98
Average Number of Days from Initial Assessment (act. 107) to Title Search (act. N5) / # of cases	22	3	12	3	24	5	15 (6 1	19	5	18	13	20 5	13	9	16	10	17	6	25 5	14	10	17	80
Average Number of Days from Title Search (act. N5) to NOV Mailed (act.119) / # of cases	56	3	16	2	29	5	36 (6 4	40	5	29	13	37 5	30	9	37	9	31	6	25 5	32	10	33	78
Average Number of Days from NOV Mailed (act.119) to Hearing (act. 66/52B) / # of cases	69	4	184	4	137	5	113	6 1	16	5	99	13	171 4	84	8	131	7	185	5	113 5	191	7	128	73
Average Number of Days from Hearing (act. 66/52B) to Case Closed / # of cases	253									_ [13	194 4	267	8	311	7	343	_	279 5	192	7	302	73
J	233	4	486	4	460	5	296	6 4:	25	5	256	13	134 4	207	٠		•	343	3	2.0	132			
	Oct-08	4	486 Nov-08	4	460 Dec-08	5	296 (i		b-09	5 A	256 Mar-09	13	Apr-09	May-09		Jun-09		Jul-09	3	Aug-09	Sep-0:	,	YTD	
RESIDENTIAL WITH INJUNCTION (EXCLUDING COUNTY PROPERTIES)	Oct-08	4		4	Dec-08	5	Jan-09			A		13						Jul-09	3	Aug-09	Sep-0	?	YTD TOTAL	
RESIDENTIAL WITH INJUNCTION (EXCLUDING COUNTY PROPERTIES) Average Number of Days from Intake (open date) to Initial Inspection Request (act. 110) / # of cases	Oct-08	3	Nov-08	3	Dec-08	3		Fel.	b-09 2	6 A	Mar-09 0	2	Apr-09	<i>May-09</i>	3	Jun-09 0	1	Jul-09 0	2	Aug-09	Sep-0:	6	YTD TOTAL	34
RESIDENTIAL WITH INJUNCTION (EXCLUDING COUNTY PROPERTIES)	Oct-08	3		3 3	Dec-08	3	Jan-09	Fel.		6 6	far-09	2 2			3 3		1	Jul-09	2 2	Aug-09	Sep-0	6	YTD TOTAL	34
RESIDENTIAL WITH INJUNCTION (EXCLUDING COUNTY PROPERTIES) Average Number of Days from Initial Inspection Request (act. 110) / # of cases Average Number of Days from Initial Inspection Request (act. 110) to Closing Cases closed	Oct-08 0 595	3 3	Nov-08 4 1365	3	Dec-08	3 3	Jan-09 0 (0 :	b-09 2	6 6	0 433	2	Apr-09	May-09 1 697	3	0 427	1 1	Jul-09 0 662	2 2	Aug-09 3 4 1566 4	Sep-0: 3 1637	6	YTD TOTAL 3 1047	34
RESIDENTIAL WITH INJUNCTION (EXCLUDING COUNTY PROPERTIES) Average Number of Days from Intake (open date) to Initial Inspection Request (act. 110) / # of cases Average Number of Days from Initial Inspection Request (act. 110) to Closing Cases closed Average Number of Days from Initial Inspection Request (act. 110) to Initial Assessment (act. 107) / # of cases	0 595	3 3	Nov-08 4 1365 27	3 3	Dec-08	3 3 3	Jan-09 0 (0 :0 9 0 1	b-09 2 173	6 6 6 6 6 6 6 6 6 6 6 6 6 6 6 6 6 6 6	0 433	2 2 2	Apr-09	1 697	3	0 427 53	1 1 1	0 662 8	2 2 2	Aug-09 3 4 1566 4 2 3	Sep-0:	6	YTD TOTAL 3 1047	34 34 31
RESIDENTIAL WITH INJUNCTION (EXCLUDING COUNTY PROPERTIES) Average Number of Days from Initial Inspection Request (act. 110) / # of cases Average Number of Days from Initial Inspection Request (act. 110) to Closing Cases closed	Oct-08 0 595	3 3 1	Nov-08 4 1365	3 3 2 0	Dec-08	3 3 3 1	Jan-09 0 (0 :0 9 0 1	b-09 2	6 6 6	0 433	2	Apr-09	May-09 1 697	3	0 427	1 1 1 1	Jul-09 0 662	2 2 2 1	Aug-09 3 4 1566 4	Sep-0: 3 1637	6	YTD TOTAL 3 1047	34 34 31 11
RESIDENTIAL WITH INJUNCTION (EXCLUDING COUNTY PROPERTIES) Average Number of Days from Intake (open date) to Initial Inspection Request (act. 110) / # of cases Average Number of Days from Initial Inspection Request (act. 110) to Closing Cases closed Average Number of Days from Initial Inspection Request (act. 110) to Initial Assessment (act. 107) / # of cases	0 595	3 3 1 1	Nov-08 4 1365 27	3 3 2 0	Dec-08	3 3 1 1 1	Jan-09 0 (Feb. 30 99 0 1 0 8	b-09 2 173	6 6 6 1 0 0 0 0 0 0 0 0 0 0 0 0 0 0 0 0	0 433	2 2 2	Apr-09	1 697	3	0 427 53	1 1 1 1 1 1 1	0 662 8	2 2 2 1 1	Aug-09 3 4 1566 4 2 3	Sep-0:	6	YTD TOTAL 3 1047	34 34 31 11
Average Number of Days from Initial Inspection Request (act. 110) / # of cases Average Number of Days from Initial Inspection Request (act. 110) to Closing Cases closed Average Number of Days from Initial Inspection Request (act. 110) to Initial Assessment (act. 107) / # of cases Average Number of Days from Initial Assessment (act. 107) to Title Search (act. N5) / # of cases	0 595 7	3 3 1 1 2	1365 27	3 3 2 0 0	Dec-08 14 827 66 8	3 3 1 1 1 3	Jan-09 0 (0 (0 (Fel. 0 3 0 9 0 1 0 8	b-09 2 173 10 175	6 6 6 1	0 433 0	2 2 2	Apr-09 6 1 588 1 3 1 8 1	May-09 1 697 2 17	3	0 427 53	1 1 1 1 1 1 1	Jul-09 0 662 8 15	2 2 1 1 2 2	Aug-09 3 4 1566 4 2 3 12 1	Sep-0: 3 1637 3	6	YTD TOTAL 3 1047 14 89	34 34 31 11 10 31
Average Number of Days from Initial Inspection Request (act. 110) / # of cases Average Number of Days from Initial Inspection Request (act. 110) to Closing Cases closed Average Number of Days from Initial Inspection Request (act. 110) to Initial Assessment (act. 107) / # of cases Average Number of Days from Initial Assessment (act. 110) to Title Search (act. N5) / # of cases Average Number of Days from Title Search (act. N5) to NOV Mailed (act.119) / # of cases	0 595 7 14	3 3 1 1 2 2	4 1365 27 0	3 3 2 0 0 3 3	Dec-08 14 827 66 8 21	3 3 1 1 1 3 3	Jan-09 0 (0 (0 (0 (0 (0 (0 (0 (0 (0	Fel. 0 :: 0 9: 0 10 8: 0 0 1:	b-09 2 1773 110 175 0	66 66 11 00 66	0 433 0 11	2 2 2 2 2 2	Apr-09 6 1 588 1 3 1 8 1 7 1	May-09 1 697 2 17 31	3	0 427 53 4 3	1 1 1 1 1 1 1 1 1	Jul-09 0 662 8 15 34	2 2 1 1 2 2 2	3 4 1566 4 2 3 12 1 36 1	3 1637 3 8 42	6 6 5 1 1 6	YTD TOTAL 3 1047 14 89 26	34 34 31 11 10 31 32
RESIDENTIAL WITH INJUNCTION (EXCLUDING COUNTY PROPERTIES) Average Number of Days from Intake (open date) to Initial Inspection Request (act. 110) / # of cases Average Number of Days from Initial Inspection Request (act. 110) to Closing Cases closed Average Number of Days from Initial Inspection Request (act. 110) to Initial Assessment (act. 107) / # of cases Average Number of Days from Initial Assessment (act. 107) to Title Search (act. N5) / # of cases Average Number of Days from Title Search (act. N5) to NOV Mailed (act.119) / # of cases Average Number of Days from NOV Mailed (act.119) to Hearing (act. 66/52B) / # of cases	0 595 7 14 12 241	3 3 1 1 2 2	4 1365 27 0 0	3 3 2 0 0 3 3 3	Dec-08 14 827 66 8 21 93	3 1 1 3	Jan-09 0 (0 (0 (0 (0 (0 (0 (0 (0 (0	Feb. 0 :: 0 9' 0 110 8' 0 110 70	b-09 2 173 10 10 73	6 6 6 6 6 6 6 6 6 6 6 6 6 6 6 6 6 6 6	0 433 0 11 37	2 2 2 2 2 2 2	Apr-09 6 1 588 1 3 1 8 1 7 1 68 1	May-09 1 697 2 17 31 111	3 3 1 1 2 2	0 427 53 4 3 128	1 1 1 1 1 1 1 1	0 662 8 15 34 83	2 2 1 1 2 2	3 4 1566 4 2 3 12 1 36 1 116 3	3 1637 3 8 42	6 6 5 1 1 6 6	YTD TOTAL 3 1047 14 89 26	34 34 31 11 10 31 32
Average Number of Days from Initial Inspection Request (act. 110) / # of cases Average Number of Days from Initial Inspection Request (act. 110) to Closing Cases closed Average Number of Days from Initial Inspection Request (act. 110) to Initial Assessment (act. 107) / # of cases Average Number of Days from Initial Assessment (act. 110) to Title Search (act. 105) / # of cases Average Number of Days from Title Search (act. N5) to NOV Mailed (act.119) / # of cases Average Number of Days from NOV Mailed (act.119) to Hearing (act. 66/52B) / # of cases Average Number of Days from Hearing (act. 66/52B) to Case Closed / # of cases	0 595 7 14 12 241 431	3 3 1 1 2 2	Nov-08 4 1365 27 0 0 138 1148	3 3 2 0 0 0 3 3 3	Dec-08 14 827 66 8 21 93 637	3 1 1 3	Jan-09 0 (0 (0 (0 (0 (0 (0 (0 (0 (0	Fel. Fel. Fel.	b-09 2 10 10 175 0 73 164	6 6 6 6 6 6 6 6 6 6 6 6 6 6 6 6 6 6 6	0 433 0 11 37 77 308	2 2 2 2 2 2 2	Apr-09 6 1 588 1 3 1 8 1 7 1 68 1 502 1	May-09 1 697 2 17 31 111 635	3 3 1 1 2 2	0 427 53 4 3 128 239	1 1 1 1 1 1 1 1 1 1 1 1 1 1 1 1 1 1 1 1	0 662 8 15 34 83 539	2 2 1 1 2 2 2 0 0	3 4 1566 4 2 3 12 1 36 1 116 3 1289 4	3 1637 3 8 42 137	6 6 5 1 1 6 6	YTD TOTAL 3 1047 14 89 26 133 884	34 34 31 11 10 31 32
Average Number of Days from Initial Inspection Request (act. 110) / # of cases Average Number of Days from Initial Inspection Request (act. 110) to Closing Cases closed Average Number of Days from Initial Inspection Request (act. 110) to Initial Assessment (act. 107) / # of cases Average Number of Days from Initial Assessment (act. 107) to Title Search (act. 15) / # of cases Average Number of Days from Title Search (act. N5) to NOV Mailed (act.119) / # of cases Average Number of Days from NOV Mailed (act.119) to Hearing (act. 66/52B) / # of cases Average Number of Days from Hearing (act. 66/52B) to Case Closed / # of cases RESIDENTIAL NO INJUNCTION (COUNTY PROPERTIES)	0 595 7 14 12 241 431 Oct-08	3 3 1 1 2 2	0 0 138 1148 Nov-08	3 3 2 0 0 3 3 3	14 827 66 8 21 93 637 Dec-08	3 1 1 3	Jan-09	Fel: 0 30 99 0 11 0 80 0 11 0 70 Fel: 0 0 10	b-09 2 173 10 10 73 64 64	6 6 6 6 6 6 6 6 6 6 6 6 6 6 6 6 6 6 6	0 433 0 11 37 77 308	2 2 2 2 2 2 2	Apr-09 6 1 588 1 3 1 7 1 68 1 502 1 Apr-09	1 697 2 17 31 111 635 May-09 0	3 3 1 1 2 2	0 427 53 4 3 128 239	1 1 1 1 1 1 1 1 0 0 0 0	0 662 8 15 34 83 539 Jul-09	2 2 1 1 2 2 0 0 0 0	3 4 1566 4 2 3 12 1 36 1 116 3 1289 4 Aug-09	3 1637 3 8 42 137 1438 Sep-09	6 6 5 1 1 6 6	YTD TOTAL 3 1047 14 89 26 133 884 YTD TOTAL	34 34 31 11 10 31 32
Average Number of Days from Initial Inspection Request (act. 110) / # of cases Average Number of Days from Initial Inspection Request (act. 110) to Closing Cases closed Average Number of Days from Initial Inspection Request (act. 110) to Initial Assessment (act. 107) / # of cases Average Number of Days from Initial Assessment (act. 107) to Title Search (act. 105) / # of cases Average Number of Days from Title Search (act. N5) to NOV Mailed (act.119) / # of cases Average Number of Days from NOV Mailed (act.119) to Hearing (act. 66/52B) / # of cases Average Number of Days from Hearing (act. 66/52B) to Case Closed / # of cases RESIDENTIAL NO INJUNCTION (COUNTY PROPERTIES) Average Number of Days from Intake (open date) to Initial Inspection Request (act. 110) / # of cases	0 595 7 14 12 241 431 Oct-08	3 3 1 1 2 2 2	1365 27 0 0 138 1148 Nov-08	3 3 2 0 0 3 3 3	14 827 66 8 21 93 637 Dec-08	3 1 1 1 3 3 3	Jan-09 0 (0 0 (0 0 (0 0 (0 0 (0 0 (0 0 (0 0	Fel: 0 30 99 0 11 0 80 0 11 0 70 Fel: 0 0 10	b-09 2 10 10 175 0 73 164 1-0-09	6 6 6 6 6 6 6 6 6 6 6 6 6 6 6 6 6 6 6	0 433 0 11 37 77 308	2 2 2 2 2 2 2 0 0	Apr-09 6 1 588 1 3 1 8 1 7 1 68 1 502 1 Apr-09 0 0	1 697 2 17 31 111 635 May-09 0	3 3 3 1 1 2 2	0 427 53 4 3 128 239 Jun-09	1 1 1 1 1 1 0 0 0	Jul-09 0 662 8 15 34 83 539 Jul-09	2 2 2 1 1 2 2 2 0 0 0	3 4 1566 4 2 3 12 1 36 1 116 3 1289 4 Aug-09	Sep-0: 3 1637 3 8 42 137 1438 Sep-0:	6 6 5 1 1 6 6	YTD TOTAL 3 1047 14 89 26 133 884 YTD TOTAL 0	34 34 31 11 10 31 32
Average Number of Days from Initial Inspection Request (act. 110) / # of cases Average Number of Days from Initial Inspection Request (act. 110) to Closing Cases closed Average Number of Days from Initial Inspection Request (act. 110) to Initial Assessment (act. 107) / # of cases Average Number of Days from Initial Assessment (act. 107) to Title Search (act. 105) / # of cases Average Number of Days from Title Search (act. N5) to NOV Mailed (act.119) / # of cases Average Number of Days from NOV Mailed (act.119) to Hearing (act. 66/52B) / # of cases Average Number of Days from Hearing (act. 66/52B) to Case Closed / # of cases RESIDENTIAL NO INJUNCTION (COUNTY PROPERTIES) Average Number of Days from Intake (open date) to Initial Inspection Request (act. 110) / # of cases	0 595 7 14 12 241 431 Oct-08	3 3 1 1 2 2 2	1365 27 0 0 138 1148 Nov-08	3 3 3 0 0 0 3 3 3	14 827 66 8 21 93 637 Dec-08	3 1 1 1 3 3 3	Jan-09 0 (0 0 (0 0 (0 0 (0 0 (0 0 (0 0 (0 0	Feb.	b-09 2 10 10 175 0 73 164 1-0-09	6 6 6 6 6 6 6 6 6 6 6 6 6 6 6 6 6 6 6	0 433 0 11 37 77 308	2 2 2 2 2 2 2 0 0	Apr-09 6 1 588 1 3 1 8 1 7 1 68 1 502 1 Apr-09 0 0	1 697 2 17 31 111 635 May-09 0	3 3 3 1 1 2 2	0 427 53 4 3 128 239 Jun-09	1 1 1 1 1 1 1 1 1 0 0 0 0	Jul-09 0 662 8 15 34 83 539 Jul-09	2 2 2 1 1 2 2 0 0 0 0 0	3 4 1566 4 2 3 12 1 36 1 116 3 1289 4 Aug-09	Sep-0: 3 1637 3 8 42 137 1438 Sep-0:	6 6 5 1 1 6 6	YTD TOTAL 3 1047 14 89 26 133 884 YTD TOTAL 0	34 34 31 11 10 31 32
Average Number of Days from Initial Inspection Request (act. 110) / # of cases Average Number of Days from Initial Inspection Request (act. 110) to Closing Cases closed Average Number of Days from Initial Inspection Request (act. 110) to Initial Assessment (act. 107) / # of cases Average Number of Days from Initial Assessment (act. 107) to Title Search (act. N5) / # of cases Average Number of Days from Title Search (act. N5) to NOV Mailed (act.119) / # of cases Average Number of Days from NOV Mailed (act.119) to Hearing (act. 66/52B) / # of cases Average Number of Days from Hearing (act. 66/52B) to Case Closed / # of cases RESIDENTIAL NO INJUNCTION (COUNTY PROPERTIES) Average Number of Days from Initial Inspection Request (act. 110) / # of cases Average Number of Days from Initial Inspection Request (act. 110) to Closing Cases closed	0 595 7 14 12 241 431 Oct-08 0	3 3 1 1 2 2 2	1385 27 0 138 1148 Nov-08	3 3 2 0 0 0 3 3 3	Dec-08 14 827 66 8 21 93 637 Dec-08 0	3 1 1 1 3 3 3	Jan-09 0 (0 (0 (0 (0 (0 (0 (0 (0 (0	Fet Fet	b-09 2 110 175 0 73 164 16-09 0	6 6 6 6 6 6 6 6 6 6 6 6 6 6 6 6 6 6 6	0 433 0 11 37 77 308 Mar-09	2 2 2 2 2 2 2 0 0	Apr-09 6 1 588 1 3 1 8 1 7 1 68 1 502 1 Apr-09 0 0	1 697 2 17 31 111 635 May-09 0 0	3 3 3 1 1 2 2	0 427 53 4 3 128 239 Jun-09 0 0	1 1 1 1 1 1 1 1 1 1 0 0 0 0 0 0 0 0 0 0	Jul-09 0 662 8 15 34 83 539 Jul-09 0	2 2 1 1 1 2 2 0 0 0 0 0 0 0 0	Aug-09 3 4 1566 4 2 3 12 1 36 1 116 3 1289 4 Aug-09 0 0 0	3 1637 3 8 42 137 1438 Sep-0:	6 6 5 1 1 6 6	7TD TOTAL 3 1047 14 89 26 133 884 YTD TOTAL 0 0	34 34 31 11 10 31 32
Average Number of Days from Initial Inspection Request (act. 110) / # of cases Average Number of Days from Initial Inspection Request (act. 110) to Closing Cases closed Average Number of Days from Initial Inspection Request (act. 110) to Initial Assessment (act. 107) / # of cases Average Number of Days from Initial Assessment (act. 107) to Title Search (act. N5) / # of cases Average Number of Days from Title Search (act. N5) to NOV Mailed (act.119) / # of cases Average Number of Days from NOV Mailed (act.119) to Hearing (act. 66/52B) / # of cases Average Number of Days from Hearing (act. 66/52B) to Case Closed / # of cases RESIDENTIAL NO INJUNCTION (COUNTY PROPERTIES) Average Number of Days from Initial Inspection Request (act. 110) / # of cases Average Number of Days from Initial Inspection Request (act. 110) to Closing Cases closed	0 595 7 14 12 241 431 Oct-08	3 3 1 1 2 2 2	1365 27 0 0 138 1148 Nov-08 0 0	3 3 3 0 0 3 3 3	Dec-08 14 827 66 8 21 93 637 Dec-08 0	3 1 1 3 3 3 0 0 0	Jan-09 0 (0 (0 (0 (0 (0 (0 (0 (0 (0	Fet Fet	2 10 10 10 175 10 175 164 164 164 164 164 164 164 164 164 164	6 6 6 6 6 6 6 6 6 6 6 6 6 6 6 6 6 6 6	0 0 433 0 111 37 77 77 308 0 0	2 2 2 2 2 2 2 0 0	Apr-09 6 1 588 1 3 1 7 1 68 1 502 1 Apr-09 0 0 0 0	1 697 2 17 31 111 635 May-09 0 0 0 0	3 3 3 1 1 2 2	0 427 53 4 3 128 239 Jun-09 0 0 0	0	Jul-09 0 662 8 15 34 83 539 Jul-09 0 0	2 2 2 1 1 2 2 2 0 0 0 0 0 0 0 0 0 0 0 0	Aug-09 3 4 1566 4 2 3 12 1 36 1 116 3 1289 4 Aug-09 0 0 0	3 1637 3 8 42 137 1438 Sep-00	6 6 5 1 1 6 6	YTD TOTAL 3 1047 14 89 26 133 884 YTD TOTAL 0 0	34 34 31 11 10 31 32
Average Number of Days from Initial Inspection Request (act. 110) / # of cases Average Number of Days from Initial Inspection Request (act. 110) to Closing Cases closed Average Number of Days from Initial Inspection Request (act. 110) to Initial Assessment (act. 107) / # of cases Average Number of Days from Initial Assessment (act. 107) to Title Search (act. N5) / # of cases Average Number of Days from Title Search (act. N5) to NOV Mailed (act.119) / # of cases Average Number of Days from NOV Mailed (act.119) to Hearing (act. 66/52B) / # of cases Average Number of Days from Hearing (act. 66/52B) to Case Closed / # of cases RESIDENTIAL NO INJUNCTION (COUNTY PROPERTIES) Average Number of Days from Initial Inspection Request (act. 110) / # of cases Average Number of Days from Initial Inspection Request (act. 110) to Closing Cases closed Average Number of Days from Initial Inspection Request (act. 110) to Initial Assessment (act. 107) / # of cases Average Number of Days from Initial Inspection Request (act. 110) to Title Search (act. N5) / # of cases Average Number of Days from Initial Search (act. N5) to NOV Mailed (act.119) / # of cases	0 595 7 14 12 241 431 Oct-08 0 0	3 3 1 1 2 2 0 0	Nov-08 4 1365 27 0 0 138 1148 Nov-08 0 0	3 3 3 0 0 3 3 3	14 827 66 8 21 93 637 Dec-08 0 0	3 1 1 3 3 3	Jan-09 0 (0 (0 (0 (0 (0 (0 (0 (0 (0	Fet Fet	2 1 10 1 10 1 10 10 10	6 6 6 6 6 6 6 6 6 6 6 6 6 6 6 6 6 6 6	0 433 0 11 37 77 308 Aar-09 0 0 0 0 0 0	2 2 2 2 2 2 2 2 2 2 0 0	Apr-09 6 1 588 1 3 1 7 1 68 1 502 1 Apr-09 0 0 0 0 0 0	May-09 1 697 2 17 31 111 635 May-09 0 0 0 0	3 3 3 1 1 1 2 2 2 0 0 0 0 0 0 0 0 0 0 0 0 0 0	0 427 53 4 3 128 239 Jun-09 0 0 0	0 0	Jul-09 0 662 8 15 34 83 539 Jul-09 0 0 0	2 2 2 1 1 2 2 2 2 2 2 2 2 2 2 2 2 2 2 2	Aug-09 3 4 1566 4 2 3 12 1 36 1 116 3 1289 4 Aug-09 0 0 0 0 0 0	3 1637 3 8 42 137 1438 Sep-0: 0 0 0	6 6 5 1 1 6 6	YTD TOTAL 3 1047 14 89 26 133 884 YTD TOTAL 0 0 0	34 34 31 11 10 31 32
RESIDENTIAL WITH INJUNCTION (EXCLUDING COUNTY PROPERTIES) Average Number of Days from Intake (open date) to Initial Inspection Request (act. 110) / # of cases Average Number of Days from Initial Inspection Request (act. 110) to Closing Cases closed Average Number of Days from Initial Inspection Request (act. 110) to Initial Assessment (act. 107) / # of cases Average Number of Days from Initial Assessment (act. 107) to Title Search (act. N5) / # of cases Average Number of Days from Title Search (act. N5) to NOV Mailed (act.119) / # of cases Average Number of Days from NOV Mailed (act.119) to Hearing (act. 66/52B) / # of cases Average Number of Days from Hearing (act. 66/52B) to Case Closed / # of cases RESIDENTIAL NO INJUNCTION (COUNTY PROPERTIES) Average Number of Days from Initial Inspection Request (act. 110) / # of cases Average Number of Days from Initial Inspection Request (act. 110) to Closing Cases closed Average Number of Days from Initial Inspection Request (act. 110) to Initial Assessment (act. 107) / # of cases Average Number of Days from Initial Inspection Request (act. 110) to Title Search (act. N5) / # of cases	0 595 7 14 12 241 431 0ct-08 0	3 3 1 1 2 2 0 0	Nov-08 4 1365 27 0 0 138 1148 Nov-08 0 0 0	3 3 3 0 0 0 0 0 0 0 0	Dec-08 14 827 66 8 21 93 637 Dec-08 0 0	3 1 1 1 3 3 3 3 0 0 0 0 0 0 0 0 0 0 0 0	Jan-09 0 0 0 0 0 0 0 0 0 Jan-09 0 0 0 0 0 0 0 0 0 0 0 0 0 0 0 0 0 0 0 0 0 0 0 0	Fet Fet	2 2 1 1 1 1 1 1 1 1 1 1 1 1 1 1 1 1 1 1	6 6 6 6 1 1 0 0 6 6 6 6 6 1 1 0 0 0 0 0	0 433 0 11 37 77 308 Mar-09 0 0	2 2 2 2 2 2 2 2 2 0 0 0 0 0 0 0 0 0 0 0	Apr-09 6 1 588 1 3 1 7 1 68 1 502 1 Apr-09 0 0 0 0 0 0 0 0	1 697 2 17 31 111 635 May-09 0 0 0 0	3 3 3 1 1 1 2 2 2 2 0 0 0 0 0 0 0 0 0 0 0 0 0	0 427 53 4 3 128 239 Jun-09 0 0 0 0 0 0 0	0	Jul-09 0 662 8 15 34 83 539 Jul-09 0 0 0	2 2 1 1 2 2 0 0 0 0	Aug-09 3	3 1637 3 8 42 137 1438 Sep-0:	6 6 5 1 1 6 6	YTD TOTAL 3 1047 14 89 26 133 884 YTD TOTAL 0 0	34 34 31 11 10 31 32
Average Number of Days from Initial Inspection Request (act. 110) / # of cases Average Number of Days from Initial Inspection Request (act. 110) to Closing Cases closed Average Number of Days from Initial Inspection Request (act. 110) to Initial Assessment (act. 107) / # of cases Average Number of Days from Initial Assessment (act. 107) to Title Search (act. N5) / # of cases Average Number of Days from Initial Assessment (act. 107) to NoV Mailed (act.119) / # of cases Average Number of Days from NoV Mailed (act.119) to Hearing (act. 66/52B) / # of cases Average Number of Days from Hearing (act. 66/52B) to Case Closed / # of cases RESIDENTIAL NO INJUNCTION (COUNTY PROPERTIES) Average Number of Days from Initial Inspection Request (act. 110) / # of cases Average Number of Days from Initial Inspection Request (act. 110) to Closing Cases closed Average Number of Days from Initial Assessment (act. 110) to Title Search (act. 107) / # of cases Average Number of Days from Initial Assessment (act. 107) to Title Search (act. N5) / # of cases Average Number of Days from Title Search (act. N5) to NOV Mailed (act.119) / # of cases Average Number of Days from Title Search (act. N5) to NOV Mailed (act.119) / # of cases Average Number of Days from NOV Mailed (act.119) to Hearing (act. 66/52B) / # of cases	0 595 7 14 12 241 431 Oct-08 0 0 0 0	3 3 3 1 1 2 2 0 0 0	Nov-08	0	14 827 66 8 21 93 637 Dec-08 0 0 0	3 1 1 1 3 3 3 0 0 0 0 0	Jan-09 0 0 0 0 0 0 0 0 0 Jan-09 0 0 0 0 0 0 0 0 0 0 0 0 0 0 0 0 0 0 0 0 0 0 0 0	Fet Fet	2 110 11	6 6 6 6 1 1 0 0 6 6 6 6 6 1 1 0 0 0 0 0	0 433 0 111 37 77 77 308 Mar-09 0 0 0 0 0 0 0 0 0 0 0 0 0 0 0 0 0 0	2 2 2 2 2 2 2 2 2 2 0 0 0	Apr-09 6 1 588 1 3 1 7 1 68 1 502 1 Apr-09 0 0 0 0 0 0 0 0 0 0 0 0	1 697 2 17 31 111 635 May-09 0 0 0 0	3 3 3 1 1 1 2 2 2 0 0 0 0 0 0 0 0 0 0 0 0 0 0	0 427 53 4 3 128 239 0 0 0	0 0 0 0	Jul-09 0 662 8 15 34 83 539 Jul-09 0 0 0	0	Aug-09 3 4 1566 4 2 3 12 1 36 1 116 3 1289 4 Aug-09 0 0 0 0 0 0 0 0 0 0 0 0 0 0 0	3 1637 3 8 42 137 1438 Sep-0: 0 0 0 0 0	6 6 5 1 1 6 6	77D 707AL 3 1047 14 89 26 133 884 0 0 0 0 0 0 0 0 0 0 0 0 0 0 0 0 0 0	34 34 31 11 10 31 32 0 0 0 0 0
Average Number of Days from Initial Inspection Request (act. 110) / # of cases Average Number of Days from Initial Inspection Request (act. 110) to Closing Cases closed Average Number of Days from Initial Inspection Request (act. 110) to Initial Assessment (act. 107) / # of cases Average Number of Days from Initial Assessment (act. 107) to Title Search (act. N5) / # of cases Average Number of Days from Title Search (act. N5) to NOV Mailed (act.119) / # of cases Average Number of Days from NOV Mailed (act.119) to Hearing (act. 66/52B) / # of cases Average Number of Days from Hearing (act. 66/52B) to Case Closed / # of cases RESIDENTIAL NO INJUNCTION (COUNTY PROPERTIES) Average Number of Days from Initial Inspection Request (act. 110) / # of cases Average Number of Days from Initial Inspection Request (act. 110) to Closing Cases closed Average Number of Days from Initial Inspection Request (act. 110) to Closing Cases closed Average Number of Days from Initial Inspection Request (act. 110) to Title Search (act. 107) / # of cases Average Number of Days from Initial Assessment (act. 107) to Title Search (act. N5) / # of cases Average Number of Days from Title Search (act. N5) to NOV Mailed (act.119) / # of cases Average Number of Days from NOV Mailed (act.119) to Hearing (act. 66/52B) / # of cases Average Number of Days from Hearing (act. 66/52B) to Case Closed / # of cases Average Number of Days from Hearing (act. 66/52B) to Case Closed / # of cases	Oct-08 0 595 7 14 12 241 431 Oct-08 0 0 0 0 0 0 Oct-08	3 3 3 1 1 2 2 0 0 0	Nov-08	0	Dec-08 14 827 66 8 21 93 637 Dec-08 0 0 0 0 Dec-08	3 1 1 3 3 3 0 0 0 0 0 0	Jan-09 0 (0 0 0 0 0 0 0 0 0 0 0 0 0 0 0 0 0 0	Fet Fet	b-09 2	6 6 6 6 1 1 0 0 6 6 6 6 6 1 1 0 0 0 0 0	0 433 0 111 37 77 308 Mar-09 0 0 0 0 0 0 0 0 0 0 0 0 0 0 0 0 0 0	2 2 2 2 2 2 2 2 2 2 0 0 0	Apr-09 6 1 588 1 3 1 7 1 68 1 502 1 Apr-09 0 0 0 0 0 0 0 0 Apr-09	May-09 1 697 2 17 31 111 635 May-09 0 0 0 0 May-09	3 3 3 1 1 1 2 2 2 0 0 0 0 0 0 0 0 0 0 0 0 0 0	0 427 53 4 3 128 239 0 0 0 0 0 0 0 0 0 0 0 0 0 0 0 0 0 0 0	0 0 0 0	Jul-09 0 662 8 15 34 83 539 0 0 0 1 Jul-09	0	Aug-09 3 4 1566 4 2 3 12 1 36 1 116 3 1289 4 Aug-09 0 0 0 0 0 0 0 0 0 0 Aug-09	3 1637 3 8 42 137 1438 5ep-0: 0 0 0 0 Sep-0: Sep-0:	6 6 5 1 1 6 6	77D 707AL 3 3 1047 14 69 26 133 884 9 707AL 0 0 0 0 0 0 0 0 0 0 0 0 0 0 0 0 0 0 0	34 34 31 11 10 31 32 0 0 0 0 0
Average Number of Days from Initial Inspection Request (act. 110) / # of cases Average Number of Days from Initial Inspection Request (act. 110) to Closing Cases closed Average Number of Days from Initial Inspection Request (act. 110) to Initial Assessment (act. 107) / # of cases Average Number of Days from Initial Assessment (act. 107) to Title Search (act. N5) / # of cases Average Number of Days from Initial Assessment (act. 107) to NoV Mailed (act.119) / # of cases Average Number of Days from NoV Mailed (act.119) to Hearing (act. 66/52B) / # of cases Average Number of Days from Hearing (act. 66/52B) to Case Closed / # of cases RESIDENTIAL NO INJUNCTION (COUNTY PROPERTIES) Average Number of Days from Initial Inspection Request (act. 110) / # of cases Average Number of Days from Initial Inspection Request (act. 110) to Closing Cases closed Average Number of Days from Initial Inspection Request (act. 110) to Closing Cases closed Average Number of Days from Initial Inspection Request (act. 110) to Title Search (act. 107) / # of cases Average Number of Days from Initial Search (act. N5) to NOV Mailed (act.119) / # of cases Average Number of Days from Title Search (act. N5) to NOV Mailed (act.119) / # of cases Average Number of Days from NOV Mailed (act.119) to Hearing (act. 66/52B) / # of cases Average Number of Days from Hearing (act. 66/52B) to Case Closed / # of cases Average Number of Days from Hearing (act. 66/52B) to Case Closed / # of cases Average Number of Days from Hearing (act. 66/52B) to Case Closed / # of cases Average Number of Days from NoV Mailed (act.119) to Hearing (act. 66/52B) / # of cases Average Number of Days from Holy Injunction (County Properties) Average Number of Days from Holy Injunction (County Properties)	Oct-08 0 595 7 14 12 241 431 Oct-08 0 0 0 0 0 0 0 0 0 0 0 0 0 0 0 0 0 0	3 3 1 1 2 2 0 0 0 0 0	Nov-08	0	Dec-08 14 827 66 8 21 93 637 Dec-08 0 0 0 0 Dec-08	3 1 1 1 3 3 3 3 3 0 0 0 0 0 0 0 0 0 0 0	Jan-09 0 (0 (0 (0 (0 (0 (0 (0 (0 (0	Feld	b-09 2 110 100 1775 000 773 000 000 000 000 000	6 6 6 6 1 1 0 0 6 6 6 6 6 1 1 0 0 0 0 0	0 433 0 11 37 77 308 Mar-09 0 0 0 0 0 0 0	2 2 2 2 2 2 2 2 2 2 0 0 0 0	Apr-09 6 1 588 1 3 1 7 1 68 1 502 1 Apr-09 0 0 0 0 0 0 0 0 Apr-09 0 0	May-09 1 697 2 17 31 111 635 May-09 0 0 0 0 May-09 0	3 3 3 1 1 1 2 2 2 2 2 2 2 2 2 2 2 2 2 2	0 427 53 4 3 128 239 0 0 0 0 0 0 0 0 0 0 0 0 0 0 0 0 0 0 0	0 0 0 0	Jul-09 0 662 8 115 34 83 539 0 0 0 0 0 Jul-09 0 0 0 0 0	0	Aug-09 3	3 1637 3 8 42 137 1438 Sep-0: 0 0 0 0 0 0 0 0 0 0 0 0 0 0 0 0 0 0	6 6 5 1 1 6 6	7TD 7OTAL 3 1047 144 889 26 1333 8844 7TD 7OTAL 0 0 0 0 0 0 0 0 0 0 0 0 0 0 0 0 0 0 0	34 34 31 11 10 31 32 0 0 0 0 0
Average Number of Days from Initial Inspection Request (act. 110) / # of cases Average Number of Days from Initial Inspection Request (act. 110) to Closing Cases closed Average Number of Days from Initial Inspection Request (act. 110) to Initial Assessment (act. 107) / # of cases Average Number of Days from Initial Assessment (act. 107) to Title Search (act. N5) / # of cases Average Number of Days from Title Search (act. N5) to NOV Mailed (act.119) / # of cases Average Number of Days from NOV Mailed (act.119) to Hearing (act. 66/52B) / # of cases Average Number of Days from Hearing (act. 66/52B) to Case Closed / # of cases RESIDENTIAL NO INJUNCTION (COUNTY PROPERTIES) Average Number of Days from Initial Inspection Request (act. 110) / # of cases Average Number of Days from Initial Inspection Request (act. 110) to Closing Cases closed Average Number of Days from Initial Inspection Request (act. 110) to Closing Cases closed Average Number of Days from Initial Inspection Request (act. 110) to Title Search (act. 107) / # of cases Average Number of Days from Initial Assessment (act. 107) to Title Search (act. N5) / # of cases Average Number of Days from Title Search (act. N5) to NOV Mailed (act.119) / # of cases Average Number of Days from NOV Mailed (act.119) to Hearing (act. 66/52B) / # of cases Average Number of Days from Hearing (act. 66/52B) to Case Closed / # of cases Average Number of Days from Hearing (act. 66/52B) to Case Closed / # of cases	Oct-08 0 595 7 14 12 241 431 Oct-08 0 0 0 0 0 0 Oct-08	3 3 3 1 1 2 2 0 0 0	Nov-08	0	Dec-08 14 827 66 8 21 93 637 Dec-08 0 0 0 0 Dec-08	3 1 1 3 3 3 0 0 0 0 0 0	Jan-09 0 (0 0 0 0 0 0 0 0 0 0 0 0 0 0 0 0 0 0	Feld	b-09 2	6 6 6 6 1 1 0 0 6 6 6 6 6 1 1 0 0 0 0 0	0 433 0 111 37 77 308 Mar-09 0 0 0 0 0 0 0 0 0 0 0 0 0 0 0 0 0 0	2 2 2 2 2 2 2 2 2 2 0 0 0	Apr-09 6 1 588 1 3 1 7 1 68 1 502 1 Apr-09 0 0 0 0 0 0 0 0 Apr-09	May-09 1 697 2 17 31 111 635 May-09 0 0 0 0 May-09 0	3 3 3 1 1 1 2 2 2 0 0 0 0 0 0 0 0 0 0 0 0 0 0	0 427 53 4 3 128 239 0 0 0 0 0 0 0 0 0 0 0 0 0 0 0 0 0 0 0	0 0 0 0	Jul-09 0 662 8 15 34 83 539 0 0 0 1 Jul-09	0	Aug-09 3 4 1566 4 2 3 12 1 36 1 116 3 1289 4 Aug-09 0 0 0 0 0 0 0 0 0 0 Aug-09	3 1637 3 8 42 137 1438 5ep-0: 0 0 0 0 Sep-0: Sep-0:	6 6 5 1 1 6 6	77D 707AL 3 3 1047 14 69 26 133 884 9 707AL 0 0 0 0 0 0 0 0 0 0 0 0 0 0 0 0 0 0 0	34 34 31 11 10 31 32 0 0 0 0 0
Average Number of Days from Initial Inspection Request (act. 110) / # of cases Average Number of Days from Initial Inspection Request (act. 110) to Closing Cases closed Average Number of Days from Initial Inspection Request (act. 110) to Initial Assessment (act. 107) / # of cases Average Number of Days from Initial Assessment (act. 107) to Title Search (act. N5) / # of cases Average Number of Days from Initial Assessment (act. 107) to NoV Mailed (act.119) / # of cases Average Number of Days from NoV Mailed (act.119) to Hearing (act. 66/52B) / # of cases Average Number of Days from Hearing (act. 66/52B) to Case Closed / # of cases RESIDENTIAL NO INJUNCTION (COUNTY PROPERTIES) Average Number of Days from Initial Inspection Request (act. 110) / # of cases Average Number of Days from Initial Inspection Request (act. 110) to Closing Cases closed Average Number of Days from Initial Inspection Request (act. 110) to Closing Cases closed Average Number of Days from Initial Inspection Request (act. 110) to Title Search (act. 107) / # of cases Average Number of Days from Initial Search (act. N5) to NOV Mailed (act.119) / # of cases Average Number of Days from Title Search (act. N5) to NOV Mailed (act.119) / # of cases Average Number of Days from NOV Mailed (act.119) to Hearing (act. 66/52B) / # of cases Average Number of Days from Hearing (act. 66/52B) to Case Closed / # of cases Average Number of Days from Hearing (act. 66/52B) to Case Closed / # of cases Average Number of Days from Hearing (act. 66/52B) to Case Closed / # of cases Average Number of Days from NoV Mailed (act.119) to Hearing (act. 66/52B) / # of cases Average Number of Days from Holy Injunction (County Properties) Average Number of Days from Holy Injunction (County Properties)	Oct-08 0 595 7 14 12 241 431 Oct-08 0 0 0 0 0 0 0 0 0 0 0 0 0 0 0 0 0 0	3 3 1 1 2 2 0 0 0 0 0	Nov-08	0	Dec-08 14 827 66 8 21 93 637 Dec-08 0 0 0 0 Dec-08	3 1 1 1 3 3 3 3 3 0 0 0 0 0 0 0 0 0 0 0	Jan-09 0 (0 (0 (0 (0 (0 (0 (0 (0 (0	Fet Fet	b-09 2 110 100 1775 000 773 000 000 000 000 000	6 6 6 6 1 1 0 0 6 6 6 6 6 1 1 0 0 0 0 0	0 433 0 11 37 77 308 Mar-09 0 0 0 0 0 0 0	2 2 2 2 2 2 2 2 2 2 0 0 0 0	Apr-09 6 1 588 1 3 1 7 1 68 1 502 1 Apr-09 0 0 0 0 0 0 0 0 Apr-09 0 0	May-09 1 697 2 17 31 111 635 May-09 0 0 0 May-09 0 0 0 0 0 0 0 0 0 0 0 0 0 0 0 0 0 0	3 3 3 1 1 1 2 2 2 2 2 2 2 2 2 2 2 2 2 2	0 427 53 4 3 128 239 0 0 0 0 0 0 0 0 0 0 0 0 0 0 0 0 0 0 0	0 0 0 0	Jul-09 0 662 8 115 34 83 539 0 0 0 0 0 Jul-09 0 0 0 0 0	0	Aug-09 3	3 1637 3 8 42 137 1438 Sep-0: 0 0 0 0 0 0 0 0 0 0 0 0 0 0 0 0 0 0	6 6 5 1 1 6 6	7TD 7OTAL 3 1047 144 889 26 1333 8844 7TD 7OTAL 0 0 0 0 0 0 0 0 0 0 0 0 0 0 0 0 0 0 0	34 34 31 11 10 31 32 0 0 0 0 0
Average Number of Days from Initial Inspection Request (act. 110) / # of cases Average Number of Days from Initial Inspection Request (act. 110) to Closing Cases closed Average Number of Days from Initial Inspection Request (act. 110) to Initial Assessment (act. 107) / # of cases Average Number of Days from Initial Assessment (act. 107) to Title Search (act. N5) / # of cases Average Number of Days from Title Search (act. N5) to NOV Mailed (act.119) / # of cases Average Number of Days from NOV Mailed (act.119) to Hearing (act. 66/52B) / # of cases Average Number of Days from Hearing (act. 66/52B) to Case Closed / # of cases RESIDENTIAL NO INJUNCTION (COUNTY PROPERTIES) Average Number of Days from Initial Inspection Request (act. 110) / # of cases Average Number of Days from Initial Inspection Request (act. 110) to Closing Cases closed Average Number of Days from Initial Assessment (act. 107) to Title Search (act. N5) / # of cases Average Number of Days from Title Search (act. N5) to NOV Mailed (act.119) / # of cases Average Number of Days from Title Search (act. N5) to NOV Mailed (act.119) / # of cases Average Number of Days from Hearing (act. 66/52B) to Case Closed / # of cases Average Number of Days from Hearing (act. 66/52B) to Case Closed / # of cases Average Number of Days from Hearing (act. 66/52B) to Case Closed / # of cases Average Number of Days from Hearing (act. 66/52B) to Case Closed / # of cases Average Number of Days from Hearing (act. 66/52B) to Case Closed / # of cases Average Number of Days from Hearing (act. 66/52B) to Case Closed / # of cases Average Number of Days from Hearing (act. 66/52B) to Case Closed / # of cases Average Number of Days from Hearing (act. 66/52B) to Case Closed / # of cases	Oct-08 0 595 7 14 12 241 431 Oct-08 0 0 0 0 0 0 0 0 0 0 0 0 0 0 0 0 0 0	3 3 1 1 2 2 0 0 0 0 0	Nov-08	0	Dec-08 14 827 66 8 21 93 637 Dec-08 0 0 0 0 0 0 0 0 0 0 0 0 0 0 0 0 0 0	3 3 1 1 1 3 3 3 3 0 0 0 0 0 0 0 0 0 0 0	Jan-09 0 (0 (0 (0 (0 (0 (0 (0 (0 (0	Fet Fet	2 1 10 1 10 1 10 10 10 10 10 10 10 10 10	6 6 6 6 1 1 0 0 6 6 6 6 6 1 1 0 0 0 0 0	0 433 0 11 37 77 308 Mar-09 0 0 0 0 0 0 0	2 2 2 2 2 2 2 2 2 2 0 0 0 0	Apr-09 6 1 588 1 3 1 7 1 68 1 502 1 Apr-09 0 0 0 0 0 0 0 0 0 0 0 0 0 0 0 0 0 0	May-09 1 697 2 17 31 111 635 May-09 0 0 0 0 0 May-09 0 0 0 0 0 0 0 0 0 0 0 0 0 0 0 0 0 0	3 3 3 1 1 1 2 2 2 2 2 2 2 2 2 2 2 2 2 2	0 427 53 4 3 128 239 0 0 0 0 0 0 0 0 0 0 0 0 0 0 0 0 0 0 0	0 0 0 0	Jul-09 0 662 8 15 34 3539 Jul-09 0 0 0 Jul-09 0 0	0	Aug-09 3	3 1637 3 8 42 137 1438 Sep-0: 0 0 0 0 0 0 0 0 0 0 0 0 0 0 0 0 0 0	6 6 5 1 1 6 6	YTD TOTAL 3 1047 14 89 26 133 884 YTD TOTAL 0 0 0 VTD TOTAL 0 0 0 0 0 0 0 0 0 0 0 0 0 0 0 0 0 0 0	34 34 31 11 10 31 32 0 0 0 0 0
Average Number of Days from Initial Inspection Request (act. 110) / # of cases Average Number of Days from Initial Inspection Request (act. 110) to Closing Cases closed Average Number of Days from Initial Inspection Request (act. 110) to Initial Assessment (act. 107) / # of cases Average Number of Days from Initial Assessment (act. 107) to Title Search (act. N5) / # of cases Average Number of Days from Initial Assessment (act. 107) to NOV Mailed (act.119) / # of cases Average Number of Days from NOV Mailed (act.119) to Hearing (act. 66/52B) / # of cases Average Number of Days from Hearing (act. 66/52B) to Case Closed / # of cases RESIDENTIAL NO INJUNCTION (COUNTY PROPERTIES) Average Number of Days from Initial Inspection Request (act. 110) to Closing Cases closed Average Number of Days from Initial Inspection Request (act. 110) to Closing Cases closed Average Number of Days from Initial Assessment (act. 107) to Title Search (act. N5) / # of cases Average Number of Days from Initial Assessment (act. 107) to Title Search (act. 110) / # of cases Average Number of Days from NOV Mailed (act.119) to Hearing (act. 66/52B) / # of cases Average Number of Days from NOV Mailed (act.119) to Hearing (act. 66/52B) / # of cases Average Number of Days from Hearing (act. 66/52B) to Case Closed / # of cases Average Number of Days from Hearing (act. 66/52B) to Case Closed / # of cases Average Number of Days from Initial Inspection Request (act. 110) to Closing Cases closed Average Number of Days from Initial Inspection Request (act. 110) to Closing Cases closed Average Number of Days from Initial Inspection Request (act. 110) to Initial Assessment (act. 107) / # of cases Average Number of Days from Initial Inspection Request (act. 110) to Initial Assessment (act. 107) / # of cases Average Number of Days from Initial Inspection Request (act. 110) to Initial Assessment (act. 107) / # of cases	Oct-08 0 595 7 14 12 241 431 Oct-08 0 0 0 0 0 0 0 0 0 0 0 0 0 0 0 0 0 0	3 3 3 1 1 1 2 2 2 0 0 0 0 0 0 0 0 0 0 0 0 0 0	Nov-08	0	Dec-08 14 827 66 8 21 93 637 Dec-08 0 0 0 0 0 0 0 0 0 0 0 0 0 0 0 0 0 0	3 1 1 1 3 3 3 0 0 0 0 0 0 0 0 0 0 0	Jan-09 0 (0 (0 (0 (0 (0 (0 (0 (0 (0	Fet Fet	2 1 10 10 10 10 10 10 10	6 6 6 6 1 1 0 0 6 6 6 6 6 1 1 0 0 0 0 0	0 433 0 111 37 77 308 Mar-09 0 0 0 0 0 0 0 0 0 0 0 0 0 0 0 0 0 0	2 2 2 2 2 2 2 2 2 2 0 0 0 0 0 0 0 0 0 0	Apr-09 6 1 588 1 3 1 7 1 68 1 502 1 Apr-09 0 0 0 0 0 0 Apr-09 0 0 0 0 0 0 0 0 0 0 0 0 0 0 0 0 0 0 0	May-09 1 697 2 17 31 1111 635 May-09 0 0 0 0 0 0 0 0 0 0 0 0 0 0 0 0 0 0	3 3 1 1 1 2 2 0 0 0 0 0 0 0 0 0 0 0 0 0 0 0	0 427 53 4 3 128 239 0 0 0 0 0 0 0 0 0 0 0 0 0 0 0 0 0 0 0	0 0 0 0 0 0 0 0 0 0 0 0 0 0 0 0 0 0 0 0	Jul-09 0 0 662 8 15 34 33 539 0 0 0 Jul-09 0 0 0 0 0 0 0 0 0 0 0	0	Aug-09 3	\$ep-0: 3 1637 3 8 42 137 1438 5ep-0: 0 0 0 0 0 0 0 0 0 0 0 0 0 0 0 0 0 0	6 6 5 1 1 6 6	YTD YOTAL 3 1047 14 89 26 133 884 YTD YOTAL 0 0 0 YTD TOTAL 0 0 0 0 0 0 0 0 0 0 0 0 0 0 0 0 0 0 0	34 34 31 11 10 31 32 0 0 0 0 0
Average Number of Days from Initial Inspection Request (act. 110) / # of cases Average Number of Days from Initial Inspection Request (act. 110) to Closing Cases closed Average Number of Days from Initial Inspection Request (act. 110) to Initial Assessment (act. 107) / # of cases Average Number of Days from Initial Assessment (act. 107) to Title Search (act. N5) / # of cases Average Number of Days from Initial Assessment (act. 107) to NOV Mailed (act.119) / # of cases Average Number of Days from NOV Mailed (act.119) to Hearing (act. 66/52B) / # of cases Average Number of Days from Hearing (act. 66/52B) to Case Closed / # of cases RESIDENTIAL NO INJUNCTION (COUNTY PROPERTIES) Average Number of Days from Initial Inspection Request (act. 110) / # of cases Average Number of Days from Initial Inspection Request (act. 110) to Closing Cases closed Average Number of Days from Initial Assessment (act. 107) to Title Search (act. N5) / # of cases Average Number of Days from Initial Assessment (act. 107) to Title Search (act. 119) / # of cases Average Number of Days from Initial Assessment (act. 107) to Title Search (act. 119) / # of cases Average Number of Days from NOV Mailed (act.119) to Hearing (act. 66/52B) / # of cases Average Number of Days from Hearing (act. 66/52B) to Case Closed / # of cases Average Number of Days from Hearing (act. 66/52B) to Case Closed / # of cases Average Number of Days from Initial Inspection Request (act. 110) to Closing Cases closed Average Number of Days from Initial Inspection Request (act. 110) to Closing Cases closed Average Number of Days from Initial Inspection Request (act. 110) to Closing Cases closed Average Number of Days from Initial Inspection Request (act. 110) to Initial Assessment (act. 107) / # of cases Average Number of Days from Initial Inspection Request (act. 110) to Initial Assessment (act. 107) / # of cases Average Number of Days from Initial Inspection Request (act. 110) to Initial Assessment (act. 107) / # of cases	Oct-08 0 595 7 14 12 241 431 Oct-08 0 0 0 0 0 0 0 0 0 0 0 0 0 0 0 0 0 0	3 3 3 1 1 1 2 2 2 0 0 0 0 0 0 0 0 0 0 0 0 0 0	Nov-08 4 1365 27 0 0 138 1148 Nov-08 0 0 0 0 0 0 0 0 0 0 0 0	0	Dec-08 14 827 66 8 21 93 637 Dec-08 0 0 0 0 0 0 0 0 0 0 0 0 0 0 0 0 0 0	3 1 1 1 3 3 3 0 0 0 0 0 0 0 0 0 0 0 0 0	Jan-09 0 (0 (0 (0 (0 (0 (0 (0 (0 (0	Fet Fet	2 1 10 10 10 10 10 10 10 10 10 10 10 10 1	6 6 6 6 1 1 0 0 6 6 6 6 6 1 1 0 0 0 0 0	0 433 0 111 37 77 308 Mar-09 0 0 0 0 0 0 0 0 0 0 0 0 0 0 0 0 0 0	2 2 2 2 2 2 2 2 2 2 0 0 0 0 0 0 0 0 0 0	Apr-09 6 1 588 1 3 1 7 1 68 1 502 1 Apr-09 0 0 0 0 0 0 0 0 0 0 0 0 0 0 0 0 0 0 0	May-09 1 697 2 17 31 1111 635 May-09 0 0 0 0 0 0 0 0 0 0 0 0 0 0 0 0 0 0	3 3 1 1 1 2 2 2 2 2 2 2 2 2 2 2 2 2 2 2	0 427 53 4 3 128 239 0 0 0 0 0 0 0 0 0 0 0 0 0 0 0 0 0 0 0	0 0 0 0 0 0 0 0 0 0 0 0 0 0 0 0 0 0 0 0	Jul-09 0 662 8 15 34 3539 Jul-09 0 0 0 1 Jul-09 0 0 0 0 0 0 0 0 0 0 0 0 0 0	0	Aug-09 3	Sep-0: 3 1637 3 8 42 137 1438 5ep-0: 0 0 0 0 0 0 0 0 0 0 0 0 0 0 0 0 0 0	6 6 5 1 1 6 6	YTD TOTAL 3 1047 14 89 26 133 884 YTD O 0 0 0 0 0 0 0 0 0 0 0 0 0 0 0 0 0 0 0	34 34 31 11 10 31 32 0 0 0 0 0
Average Number of Days from Initial Inspection Request (act. 110) / # of cases Average Number of Days from Initial Inspection Request (act. 110) to Closing Cases closed Average Number of Days from Initial Inspection Request (act. 110) to Initial Assessment (act. 107) / # of cases Average Number of Days from Initial Assessment (act. 107) to Title Search (act. N5) / # of cases Average Number of Days from Initial Assessment (act. 107) to NOV Mailed (act.119) / # of cases Average Number of Days from NOV Mailed (act.119) to Hearing (act. 66/52B) / # of cases Average Number of Days from Hearing (act. 66/52B) to Case Closed / # of cases RESIDENTIAL NO INJUNCTION (COUNTY PROPERTIES) Average Number of Days from Initial Inspection Request (act. 110) to Closing Cases closed Average Number of Days from Initial Inspection Request (act. 110) to Closing Cases closed Average Number of Days from Initial Assessment (act. 107) to Title Search (act. N5) / # of cases Average Number of Days from Initial Assessment (act. 107) to Title Search (act. 110) / # of cases Average Number of Days from NOV Mailed (act.119) to Hearing (act. 66/52B) / # of cases Average Number of Days from NOV Mailed (act.119) to Hearing (act. 66/52B) / # of cases Average Number of Days from Hearing (act. 66/52B) to Case Closed / # of cases Average Number of Days from Hearing (act. 66/52B) to Case Closed / # of cases Average Number of Days from Initial Inspection Request (act. 110) to Closing Cases closed Average Number of Days from Initial Inspection Request (act. 110) to Closing Cases closed Average Number of Days from Initial Inspection Request (act. 110) to Initial Assessment (act. 107) / # of cases Average Number of Days from Initial Inspection Request (act. 110) to Initial Assessment (act. 107) / # of cases Average Number of Days from Initial Inspection Request (act. 110) to Initial Assessment (act. 107) / # of cases	Oct-08 0 595 7 14 12 241 431 Oct-08 0 0 0 0 0 0 0 0 0 0 0 0 0 0 0 0 0 0	3 3 3 1 1 1 2 2 2 0 0 0 0 0 0 0 0 0 0 0 0 0 0	Nov-08	0	Dec-08 14 827 66 8 21 93 637 Dec-08 0 0 0 0 0 0 0 0 0 0 0 0 0 0 0 0 0 0	3 1 1 1 3 3 3 0 0 0 0 0 0 0 0 0 0 0	Jan-09 0 (0 (0 (0 (0 (0 (0 (0 (0 (0	Fet Fet	2 1 10 10 10 10 10 10 10	6 6 6 6 1 1 0 0 6 6 6 6 6 1 1 0 0 0 0 0	0 433 0 111 37 77 308 Mar-09 0 0 0 0 0 0 0 0 0 0 0 0 0 0 0 0 0 0	2 2 2 2 2 2 2 2 2 2 0 0 0 0 0 0 0 0 0 0	Apr-09 6 1 588 1 3 1 7 1 68 1 502 1 Apr-09 0 0 0 0 0 0 Apr-09 0 0 0 0 0 0 0 0 0 0 0 0 0 0 0 0 0 0 0	May-09 1 697 2 17 31 111 635 May-09 0 0 0 0 0 0 0 0 0 0 0 0 0 0 0 0 0 0	3 3 1 1 1 2 2 0 0 0 0 0 0 0 0 0 0 0 0 0 0 0	0 427 53 4 3 128 239 0 0 0 0 0 0 0 0 0 0 0 0 0 0 0 0 0 0 0	0 0 0 0 0 0 0 0 0 0 0 0 0 0 0 0 0 0 0 0	Jul-09 0 0 662 8 15 34 33 539 0 0 0 Jul-09 0 0 0 0 0 0 0 0 0 0 0	0	Aug-09 3	\$ep-0: 3 1637 3 8 42 137 1438 5ep-0: 0 0 0 0 0 0 0 0 0 0 0 0 0 0 0 0 0 0	6 6 5 1 1 6 6	YTD YOTAL 3 1047 14 89 26 133 884 YTD YOTAL 0 0 0 YTD TOTAL 0 0 0 0 0 0 0 0 0 0 0 0 0 0 0 0 0 0 0	34 34 31 11 10 31 32 0 0 0 0 0





- Average Number of Days from Initial Inspection Request (act. 110) to Closing | Cases closed
- Average Number of Days from Initial Inspection
 Request (act. 110) to Initial Assessment (act.
 107) / # of cases
- Average Number of Days from Initial Assessment (act. 107) to Title Search (act. N5) / # of cases
- Average Number of Days from Title Search (act. N5) to NOV Mailed (act.119) / # of cases
- Average Number of Days from NOV Mailed (act.119) to Hearing (act. 66/52B) / # of cases
- Average Number of Days from Hearing (act. 66/52B) to Case Closed / # of cases



RESIDENTIAL / WITH INJUNCTION / ALL PROPERTIES



- Average Number of Days from Initial
 Inspection Request (act. 110) to Closing |
 Cases closed
- Average Number of Days from Initial Inspection Request (act. 110) to Initial Assessment (act. 107) / # of cases
- Assessment (act. 107) to Title Search (act.
- N5) / # of cases

 Average Number of Days from Title Search
 (act. N5) to NOV Mailed (act.119) / # of
- cases

 Average Number of Days from NOV Mailed
 (act.119) to Hearing (act. 66/52B) / # of
 cases
- Average Number of Days from Hearing (act.

