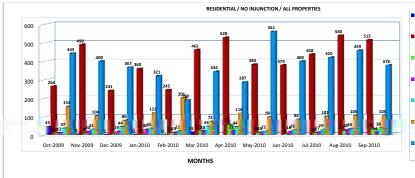
MIAMI-DADE COUNTY BUILDING AND NEIGHBORHOOD COMPLIANCE DEPARTMENT

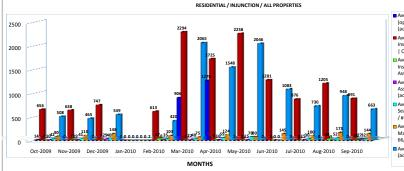
UNSAFE STRUCTURES MEASURES Fiscal Year 2009-2010

| Average Number of Days from Initial Inspection Request (act. 110) // s of cases 45 10 3 7 3 9 0 7 1 7 1 9 0 7 7 6 0 3 30 18 15 13 4 16 12 111 Average Number of Days from Initial Inspection Request (act. 110) to Closing Cases closed 264 10 400 7 241 9 340 7 245 7 442 9 528 7 383 0 379 3 438 18 540 15 555 16 419 111 Average Number of Days from Initial Inspection Request (act. 110) to Initial Assessment (act. 107) // s of cases 10 5 8 6 7 6 3 5 11 7 7 7 7 7 7 7 7 | | | | | | | | | | | | | | | | | | | | | | | | | |
|--|--|--|---|--|---|---|---|--|---|---|---------------------------------------|---|---|--|--|---|---|---|---|---|--|---|--|---|---|
| Among Number of Days from Index Ingenesized Conf. 119 in Clarges (Consert Series) 20 20 20 20 20 20 20 2 | RESIDENTIAL NO INJUNCTION (ALL PROPERTIES) | Oct-2009 | | Nov-2009 | | Dec-2009 | | Jan-2010 | | Feb-2010 | Ma | ar-2010 | | Apr-2010 | May-20 | 10 | Jun-2010 | | Jul-2010 | | Aug-2010 | Sep-201 | 10 | TOTAL | |
| Average Number of Days from health Expensional Pages (part, 179) to height Assessment (part, 179) t | Average Number of Days from Intake (open date) to Initial Inspection Request (act. 110) / # of cases | 45 | 10 | 3 | 7 | 3 | 9 | 0 | 7 | 1 | 7 | 1 | 9 | 0 7 | 7 7 | 6 | 0 | 3 | 30 | 18 | 15 13 | 4 | 16 | 12 | 112 |
| Average Namer of Days from Niew (aspectment post 17) for East Section (pt. 17) of 1 and a control (pt. 17) of 1 | Average Number of Days from Initial Inspection Request (act. 110) to Closing Cases closed | 264 | 10 | 490 | 7 | 241 | 9 | 360 | 7 | 245 | 7 | 462 | 9 | 528 7 | 7 383 | 6 | 379 | 3 | 438 | 18 | 540 13 | 515 | 16 | 419 | 112 |
| Average Namer of Days from Niew (aspectment post 17) for East Section (pt. 17) of 1 and a control (pt. 17) of 1 | | | | | | | | | | | | | | | | | | | | | | | | | |
| Average Number of Days from North Security (1.5 or 1.5 or | | | 5 | 8 | 6 | 7 | 6 | | 5 | - " | 7 | | 9 | | _ | 5 | 6 | 3 | | 16 | | | | | 98 |
| Across Number of Days from throx (Seeding Less Confess) to Seeding Less Confess) to Seeding Less Confess (Seeding Less Confess) to Seeding Less Confess Confess (Seeding Less Confess) to Seeding Less Confess Confess (Seeding Less Confess) to Seeding Less Confess | | | 3 | | 6 | | 6 | | 5 | | ' | | 8 | | _ | | | 3 | | 16 | | | | | 96 |
| Average Number of Days from Neutring (see, 1957)) is of or cleans. No. 10 | | | · | | | | 6 | | 5 | | | | ŭ | | _ | | | 3 | | 16 | | | | | 96 |
| | | | 3 | | ь | | 3 | | 4 | | | | - | | | | | 2 | | 12 | | | | | 71 |
| Amering Number of Days from Intale longestion Regular (set, 110) if a classes Amering Number of Days from Intale longestion Regular (set, 110) if a classes Amering Number of Days from Intale longestion Regular (set, 110) if a classes Amering Number of Days from Intale longestion Regular (set, 110) if a classes Amering Number of Days from Intale longestion Regular (set, 110) if a classes Amering Number of Days from Intale longestion Regular (set, 110) if a classes Amering Number of Days from Intale longestion Regular (set, 110) in a classes Amering Number of Days from Intale longestion Regular (set, 110) in a classes Amering Number of Days from Intale longestion Regular (set, 110) in a classes Amering Number of Days from Intale longestion Regular (set, 110) in a classes Amering Number of Days from Intale longestion Regular (set, 110) in a classes Amering Number of Days from Intale longestion Regular (set, 110) in a classes Amering Number of Days from Intale longestion Regular (set, 110) in a classes Amering Number of Days from Intale longestion Regular (set, 110) in a classes Amering Number of Days from Intale longestion Regular (set, 110) in a classes Amering Number of Days from Intale longestion Regular (set, 110) in a classes Amering Number of Days from Intale longestion Regular (set, 110) in a classes Amering Number of Days from Intale longestion Regular (set, 110) in a classes Amering Number of Days from Intale longestion Regular (set, 110) in a classes Amering Number of Days from Intale longestion Regular (set, 110) in a classes Amering Number of Days from Intale longestion Regular (set, 110) in a classes Amering Number of Days from Intale longestion Regular (set, 110) in a classes Amering Number of Days from Intale langestion Regular (set, 110) in a classes Amering Number of Days from Intale langestion Regular (set, 110) in a classes Amering Number of Days from Intale langestion Regular (set, 110) in a classes Amering Number of Days from Intale langestion Regular (set, 110) in a c | | | 3 | | ь | | 3 | | 4 | | | | / | | | | | 2 | | 12 | | | | | 71 |
| Average Number of Days from histol begaves (net. 119) to Clinds Assessment (net. 179) of Clind | RESIDENTIAL WITH INJUNCTION (ALL PROPERTIES) | OC1-2009 | | NOV-2009 | | Dec-2009 | | Jan-2010 | | Peb-2010 | IVI | ar-2010 | | Apr-2010 | way-20 | 10 | Jun-2010 | | Jui-2010 | | Aug-2010 | Sep-201 | U | TOTAL | |
| Average Number of Days from histal inspection Request (ex. 110) in histal Assessment (ex. 110) in Column (| Average Number of Days from Intake (open date) to Initial Inspection Request (act. 110) / # of cases | 14 | 1 | 0 | 3 | 0 | 2 | 0 | 0 | 2 | 3 | 906 | 4 | 1270 | 6 2 | 3 | 0 | 1 | 0 | 2 | 0 3 | 0 | 3 | 364 | 31 |
| Average Number of Days from histor lasses-unered L-1971 for Gases 4 1 4 2 1 4 2 1 4 2 1 4 2 1 4 2 1 4 2 1 4 2 1 4 2 1 4 2 1 4 4 2 1 4 4 2 1 4 2 1 4 4 2 1 4 4 2 1 4 4 2 1 4 4 4 4 | Average Number of Days from Initial Inspection Request (act. 110) to Closing Cases closed | 656 | 1 | 638 | 3 | 747 | 2 | 0 | 0 | 613 | 3 | 2294 | 4 | 1725 | 6 2258 | 3 | 1281 | 1 | 876 | 2 | 1205 3 | 891 | 3 | 1339 | 31 |
| Average Number of Days from histor lasses-unered L-1971 for Gases 4 1 4 2 1 4 2 1 4 2 1 4 2 1 4 2 1 4 2 1 4 2 1 4 2 1 4 2 1 4 4 2 1 4 4 2 1 4 2 1 4 4 2 1 4 4 2 1 4 4 2 1 4 4 4 4 | Average Number of Dave from Initial Inspection Request (act. 440) to Initial Assessment (act. 407) / # of assessment | | ١ | | | _ | | | | | | | | | | | | | | | | | | | |
| Average Number of Days from this Search (set, N) to NOV Mahel (set, 119) of cases 40 | | | 1 | | 3 | 7 | 4 | | 0 | | 3 | | 4 | | | <u>-</u> - | | 1 | | 2 | | | 3 | | 27 |
| Average Number of Days from Initial Inspection Repused (set. 119) to Initial Assessment (set. 119) is of cases 40 1 18 2 18 40 7 7 1 18 2 18 19 18 19 18 19 18 19 18 19 18 19 18 19 18 18 18 18 18 18 18 18 18 18 18 18 18 | | | 1 | | ŭ | | 1 | | 0 | | • | | 1 | | _ | | | 0 | | 2 | | _ | _ | | 19 |
| Average Number of Days from Inlant lespection Request (e.c. 110) is of cases Average Number of Days from Inlant lespection Request (e.c. 110) is of cases Average Number of Days from Inlant lespection Request (e.c. 110) is of cases Average Number of Days from Inlant lespection Request (e.c. 110) is of cases Average Number of Days from Inlant lespection Request (e.c. 110) is of cases Average Number of Days from Inlant lespection Request (e.c. 110) is of cases Average Number of Days from Inlant lespection Request (e.c. 110) is of cases Average Number of Days from Inlant lespection Request (e.c. 110) is of cases Average Number of Days from Inlant lespection Request (e.c. 110) is of cases Average Number of Days from Inlant lespection Request (e.c. 110) is of cases Average Number of Days from Inlant lespection Request (e.c. 110) is of cases Average Number of Days from Inlant lespection Request (e.c. 110) is of cases Average Number of Days from Inlant lespection Request (e.c. 110) is of cases Average Number of Days from Inlant lespection Request (e.c. 110) is of cases Average Number of Days from Inlant lespection Request (e.c. 110) is of cases Average Number of Days from Inlant lespection Request (e.c. 110) is of cases Average Number of Days from Inlant lespection Request (e.c. 110) is of cases Average Number of Days from Inlant lespection Request (e.c. 110) is of cases Average Number of Days from Inlant Inspection Request (e.c. 110) is of cases Average Number of Days from Inlant Inspection Request (e.c. 110) is of cases Average Number of Days from Inlant Inspection Request (e.c. 110) is of cases Average Number of Days from Inlant Inspection Request (e.c. 110) is of cases Average Number of Days from Inlant Inspection Request (e.c. 110) is of cases Average Number of Days from Inlant Inspection Request (e.c. 110) is of cases Average Number of Days from Inlant Inspection Request (e.c. 110) is of cases Average Number of Days from Inlant Inspection Request (e.c. 110) is of cases Average Number of | | | 1 | | , | | , | | , | | 3 | | 2 | | | | | 1 | | 2 | | | 3 | | 37 |
| ## STRINGTELL NO PUINCTION EXCLEDING COUNT PROFESTION. Average Number of Days from Intake (open date) to Initial Inspection Request (cs. 110) / 8 of cases 40 | | | 1 | | 3 | | 2 | _ | 0 | | 3 | | 3 | | 00 | | | 1 | | 2 | | | 3 | | 27 |
| Average Number of Days from Intitale (spon data) to Initial Inspection Request (ext. 119) to Ostavial Cases closed 39. 4 69. 7 2 2 2 2 2 2 2 2 2 | | | 1 () | | J 3 | | 4 | | 101 | | - | | J | | | | | | | 4 | | | | | 30 |
| Average Number of Days from Initial Respection Request (pct. 119) to Initial Assessment (pct. 179) to Title Search (pct. 179) to | RESIDENTIAL NO INJUNCTION (EXCLUDING COUNTY PROPERTIES) | 001 2000 | | 7107 2000 | \blacksquare | 200 2000 | | 0417 2070 | | 7 05 2010 | | 2010 | _ | 740. 2010 | may 20 | | 04.7 20.70 | | 00.2010 | | 7.tag 2010 | 00p 201 | | TOTAL | |
| Average Number of Days from Initial Inspection Request (set. 110) to Initial Assessment (set. 197) # of cases 1 | Average Number of Days from Intake (open date) to Initial Inspection Request (act. 110) / # of cases | 45 | 10 | 3 | 7 | 3 | 9 | 0 | 7 | 1 | 7 | 1 | 9 | 0 7 | 7 7 | 6 | 0 | 3 | 30 | 18 | 15 13 | 4 | 16 | 12 | 112 |
| Average Number of Days from Initial Assessment (act. 107) to Title Search (act. NS) is of cases 15 s 2 s 4 s 5 s 7 s 2 s 5 s 7 s 2 s 6 s 7 s 2 s 6 s 7 s 2 s 6 s 7 s 2 s 7 s 6 s 7 s 2 s 7 s 6 s 7 s 2 s 7 s 7 s 7 s 7 s 7 s 7 s 7 s 7 | Average Number of Days from Initial Inspection Request (act. 110) to Closing Cases closed | 264 | 10 | 490 | 7 | 241 | 9 | 360 | 7 | 245 | 7 | 462 | 9 | 528 7 | 7 383 | 6 | 379 | 3 | 438 | 18 | 540 13 | 515 | 16 | 419 | 112 |
| Average Number of Days from Initial Assessment (act. 107) to Title Search (act. NS) is of cases 15 s 2 s 4 s 5 s 7 s 2 s 5 s 7 s 2 s 6 s 7 s 2 s 6 s 7 s 2 s 6 s 7 s 2 s 7 s 6 s 7 s 2 s 7 s 6 s 7 s 2 s 7 s 7 s 7 s 7 s 7 s 7 s 7 s 7 | | | | | | | | | | | | | | | | | | | | | | | | | |
| Average Number of Days from Title Search (set. NS) to NOW Malled (set. 119) is derived for Cases | | | 5 | 8 | 6 | 7 | 6 | 3 | 5 | | 7 | | 9 | | + | 5 | 6 | 3 | | 16 | | | 16 | | 98 |
| Average Number of Days from NoV Misside (act.119) to Hearing (act. 65628) / a of cases 154 3 154 2 30 15 3 20 4 150 2 20 1 15 15 2 20 2 20 2 20 2 20 2 2 | | | 5 | 20 | 6 | 19 | 6 | 30 | 5 | 15 | 7 | 20 | 8 | 22 7 | 7 15 | | 18 | 3 | 17 | 16 | 30 12 | 14 | 16 | 19 | 96 |
| Average Number of Days from Initial Inspection Request (act. 110) to Closing Cases Closed # of cases 4.5 5 4.0 6 5 5 2 7 2 7 5 7 7 | | 37 | 5 | 31 | 6 | 44 | 6 | 35 | 5 | 22 | 7 | 46 | - | 44 7 | 7 21 | | 26 | 3 | 29 | 16 | 36 12 | 38 | | 35 | 96 |
| ## SEIDENTIAL WITH INLINCTION (EXCLEDING COUNTY PROPERTIES) Average Number of Days from Initial propertion Request (act. 110) to Initial Assessment (act. 107) / 8 of cases 4 1 0 0 3 0 2 0 0 2 3 3 0 1 2 0 3 0 1 2 0 3 5 1 1 1 1 1 1 1 1 1 | | | 3 | 104 | 6 | 80 | 3 | 121 | 4 | 201 | 2 | 74 | 7 | 118 7 | 7 98 | 2 | | 2 | 102 | 12 | 105 10 | 105 | | | 71 |
| Average Number of Days from Initial Inspection Request (act. 110) / # of cases 14 1 0 3 0 2 0 0 0 2 3 200 4 1770 6 22 3 0 0 1 0 0 2 0 3 0 3 24 2 Average Number of Days from Initial Inspection Request (act. 110) / # of cases 0 0 0 0 0 0 0 0 0 0 0 0 0 0 0 0 0 0 | Average Number of Days from Hearing (act. 66/52B) to Case Closed / # of cases | 443 | 3 | 400 | | | | | | 400 | 2 | 344 | 7 | 287 7 | 7 561 | 2 | 400 | 2 | 420 | 12 | 459 10 | 378 | 13 | 386 | 71 |
| Average Number of Days from Initial Inspection Request (act. 110) // # of cases 14 1 0 3 0 2 0 0 0 0 0 0 0 0 | | | • | 400 | ь | 367 | 3 | 321 | 4 | 190 | 2 | | | • | | | | | | 1 1 | | | | | |
| Average Number of Days from Initial inspection Request (act. 110) to Closing Cases closed 655 1 655 3 767 2 0 0 813 3 224 4 1725 6 2258 3 1281 1 876 2 1205 3 891 3 1339 3 3 3 3 3 3 3 3 3 | | Oct-2009 | | | ь | | 3 | | 4 | | | ar-2010 | | Apr-2010 | May-20 | | Jun-2010 | | Jul-2010 | | Aug-2010 | Sep-201 | 10 | YTD TOTAL | |
| Average Number of Days from Initial Assessment (act. 107) /# of cases 6 1 12 3 7 2 0 0 0 47 3 2 2 8 8 5 2 2 3 1 0 0 2 43 3 23 17 Average Number of Days from Initial Assessment (act. 107) /# of cases 10 1 2 3 7 2 0 0 0 47 3 2 2 8 8 5 2 2 3 1 0 0 0 2 43 3 23 17 Average Number of Days from Initial Assessment (act. 107) /# of cases 2 1 4 1 2 3 7 2 0 0 0 4 3 2 2 1 1 16 0 15 1 0 0 0 15 2 5 2 2 7 3 15 0 0 Average Number of Days from Initial Assessment (act. 107) /# of cases 2 1 4 1 3 1 40 1 0 0 1 5 2 5 2 7 1 1 0 0 0 5 2 2 2 2 3 3 1 0 0 2 2 7 1 1 1 0 0 0 0 0 0 0 0 0 0 0 0 0 0 0 0 | RESIDENTIAL WITH INJUNCTION (EXCLUDING COUNTY PROPERTIES) | | 1 | | 3 | | 2 | | 0 | | | | 4 | | | | Jun-2010 0 | 1 | Jul-2010 0 | 2 | Aug-2010 0 3 | Sep-201 | 3 | | 31 |
| Average Number of Days from Initial Assessment (act. 107) to Title Search (act. N5) # of cases 10 1 9 3 20 1 0 0 0 8 3 22 1 1 16 2 15 1 0 0 0 15 2 5 2 2 27 3 15 0 0 Average Number of Days from ITRIS Search (act. N5) to NOV Mailed (act. 119) to Cases 20 1 1 41 3 40 1 1 0 0 33 3 3 40 1 59 2 70 1 1 0 0 0 30 2 52 2 32 3 3 42 1 1 10 3 144 3 10 1 10 3 144 2 0 0 1 10 3 144 2 2 0 0 1 10 3 1 3 144 3 10 1 1 10 3 144 2 0 0 1 10 3 144 2 0 0 1 10 3 144 2 0 0 1 10 3 1 10 2 1 1 10 3 144 3 10 1 1 10 1 10 | RESIDENTIAL WITH INJUNCTION (EXCLUDING COUNTY PROPERTIES) Average Number of Days from Intake (open date) to Initial Inspection Request (act. 110) / # of cases | 14 | 1 1 | Nov-2009 | 3 | Dec-2009 | 2 2 | Jan-2010 0 | 0 0 | Feb-2010 | Ma | 906 | 4 | 1270 | 6 2 | | 0 | 1 | 0 | 2 2 | 0 3 | 0 | 3 3 | 364 | 31 |
| Average Number of Days from NOV Mailed (act.119) / for cases | RESIDENTIAL WITH INJUNCTION (EXCLUDING COUNTY PROPERTIES) Average Number of Days from Intake (open date) to Initial Inspection Request (act. 110) / # of cases | 14 | 1 1 | Nov-2009 | 3 3 | Dec-2009 | 2 2 | Jan-2010 0 | 0 0 | Feb-2010 | Ma | 906 | 4 | 1270 | 6 2 | | 0 | 1 | 0 | 2 2 | 0 3 | 0 | 3 3 | 364 | 31 |
| Average Number of Days from Intake (act. 119) to Hearing (act. 66/52B) to Cases | RESIDENTIAL WITH INJUNCTION (EXCLUDING COUNTY PROPERTIES) Average Number of Days from Initake (open date) to Initial Inspection Request (act. 110) / # of cases Average Number of Days from Initial Inspection Request (act. 110) to Closing Cases closed | 14 656 | 1 1 1 | Nov-2009 0 638 | 3 3 | Dec-2009 | 2 2 | Jan-2010 0 | 0 0 | Feb-2010 2 613 | Ma | 906 | 4 4 2 | 1270 | 6 2 | | 0 | 1 1 | 0 876 | 2 2 2 | 0 3 | 0 891 | 3 3 | 364 1339 | 31 31 27 |
| Average Number of Days from Initial Inspection Request (act. 110) /# of cases 1 | RESIDENTIAL WITH INJUNCTION (EXCLUDING COUNTY PROPERTIES) Average Number of Days from Intake (open date) to Initial Inspection Request (act. 110) / # of cases Average Number of Days from Initial Inspection Request (act. 110) to Closing Cases closed Average Number of Days from Initial Inspection Request (act. 110) to Initial Assessment (act. 107) / # of cases | 14 656 | 1 1 1 1 1 | Nov-2009 0 638 | 3 3 3 3 | Dec-2009 0 747 | 2 2 1 | Jan-2010 0 0 | 0 0 0 0 0 | Feb-2010 2 613 | Ma | 906 2294 2 | 4 4 2 1 | 1270 6 1725 6 8 5 | 6 2 6 2258 5 2 | 3 3 | 0 1281 | 1 1 1 0 | 0 876 | 2 2 2 2 2 | 0 3 1205 3 43 3 | 0 891 25 | 3 3 3 3 | 364 1339 17 | 31 31 27 19 |
| RESIDENTIAL NO INJUNCTION (COUNTY PROPERTIES) Oct-2009 Nov-2009 | RESIDENTIAL WITH INJUNCTION (EXCLUDING COUNTY PROPERTIES) Average Number of Days from Intake (open date) to Initial Inspection Request (act. 110) / # of cases Average Number of Days from Initial Inspection Request (act. 110) to Closing Cases closed Average Number of Days from Initial Inspection Request (act. 110) to Initial Assessment (act. 107) / # of cases Average Number of Days from Initial Assessment (act. 107) to Title Search (act. N5) / # of cases | 14 656 6 10 | 1 1 1 1 1 | Nov-2009 0 638 12 9 | 3 3 3 3 | Dec-2009 0 747 7 29 | 2 2 1 | Jan-2010 0 0 0 | 0 0 0 0 0 | Feb-2010 2 613 47 8 | Ma | 906 2294 2 2 | 4 4 2 1 | 1270 6 1725 6 8 5 16 2 | 6 2 6 2258 5 2 2 15 | 3 3 | 0 1281 3 0 | 1 1 0 0 | 0 876 0 15 | 2 2 2 2 2 2 | 0 3 1205 3 43 3 5 2 | 0 891 25 27 | 3 3 3 3 3 | 364 1339 17 15 | 31 31 27 19 |
| Average Number of Days from Initial Inspection Request (act. 110) to Initial Assessment (act. 107) # of cases 0 0 0 0 0 0 0 0 0 0 0 0 0 0 0 0 0 0 0 | RESIDENTIAL WITH INJUNCTION (EXCLUDING COUNTY PROPERTIES) Average Number of Days from Intake (open date) to Initial Inspection Request (act. 110) / # of cases Average Number of Days from Initial Inspection Request (act. 110) to Closing Cases closed Average Number of Days from Initial Inspection Request (act. 110) to Initial Assessment (act. 107) / # of cases Average Number of Days from Initial Assessment (act. 107) to Title Search (act. N5) / # of cases Average Number of Days from Title Search (act. N5) to NOV Mailed (act.119) / # of cases | 14 656 6 10 42 | 1 1 1 1 1 1 1 1 | Nov-2009 0 638 12 9 41 | 3 3 3 3 3 | Dec-2009 0 747 7 29 40 | 2 2 1 1 2 | Jan-2010 0 0 0 0 0 | 0 0 0 0 0 0 0 | Feb-2010 2 613 47 8 35 | Ma | 906 2294 2 2 22 40 | 1 | 1270 6 1725 6 8 5 16 2 59 2 | 6 2 6 2258 5 2 2 15 2 78 | 3 3 2 1 1 | 0 1281 3 0 | 1 1 0 0 1 | 0 876 0 15 | 2 2 2 2 2 2 2 | 0 3 1205 3 43 3 5 2 52 2 | 0 891 25 27 32 | 3 3 3 3 3 3 3 | 364 1339 17 15 42 | 31 31 27 19 19 |
| Average Number of Days from Initial Inspection Request (act. 110) to Closing Cases closed | RESIDENTIAL WITH INJUNCTION (EXCLUDING COUNTY PROPERTIES) Average Number of Days from Intake (open date) to Initial Inspection Request (act. 110) / # of cases Average Number of Days from Initial Inspection Request (act. 110) to Closing Cases closed Average Number of Days from Initial Inspection Request (act. 110) to Initial Assessment (act. 107) / # of cases Average Number of Days from Initial Assessment (act. 107) to Title Search (act. N5) / # of cases Average Number of Days from Title Search (act. N5) to NOV Mailed (act.119) / # of cases Average Number of Days from NOV Mailed (act.119) to Hearing (act. 66/52B) / # of cases | 14 656 6 10 42 | 1 1 1 1 1 1 1 1 | Nov-2009 0 638 12 9 41 110 | 3 3 3 3 3 | Dec-2009 0 747 7 29 40 148 | 2 2 1 1 2 2 | Jan-2010 0 0 0 0 0 0 0 | 0 0 0 0 0 0 0 0 0 0 | Feb-2010 2 613 47 8 35 103 | 3 3 3 3 3 3 3 3 3 3 3 3 3 3 3 3 3 3 3 | 906 2294 2 2 22 40 75 | 1 2 | 1270 6 1725 6 8 5 16 2 59 2 124 5 | 6 2 6 2258 5 2 2 15 2 78 5 80 | 3 3 2 1 1 2 | 0 1281 3 0 0 | 1 1 1 0 0 | 0 876 0 15 30 | 2 2 2 2 2 2 2 2 | 0 3 1205 3 43 3 5 2 52 2 173 3 | 0 891 25 27 32 | 3 3 3 3 3 3 | 364 1339 17 15 42 120 | 31 31 27 19 19 27 30 |
| Average Number of Days from Initial Inspection Request (act. 110) to Closing Cases closed | RESIDENTIAL WITH INJUNCTION (EXCLUDING COUNTY PROPERTIES) Average Number of Days from Intake (open date) to Initial Inspection Request (act. 110) / # of cases Average Number of Days from Initial Inspection Request (act. 110) to Closing Cases closed Average Number of Days from Initial Inspection Request (act. 110) to Initial Assessment (act. 107) / # of cases Average Number of Days from Initial Assessment (act. 107) to Title Search (act. N5) / # of cases Average Number of Days from Title Search (act. N5) to NOV Mailed (act.119) / # of cases Average Number of Days from NOV Mailed (act.119) to Hearing (act. 66/52B) / # of cases Average Number of Days from Hearing (act. 66/52B) to Case Closed / # of cases | 14 656 6 10 42 90 508 | 1 1 1 1 1 1 1 1 | Nov-2009 0 638 12 9 41 110 465 | 3 3 3 3 3 | Dec-2009 0 747 7 29 40 148 549 | 2 2 1 1 2 2 | Jan-2010 0 0 0 0 0 0 0 0 | 0 0 0 0 0 0 0 0 0 | Feb-2010 2 613 47 8 35 103 420 | 3 3 3 3 3 3 3 3 3 3 3 3 3 3 3 3 3 3 3 | 906 2294 2 2 22 40 75 2065 | 1 2 | 1270 6 1725 6 8 5 16 2 59 2 124 5 1548 6 | 6 2 6 2258 5 2 2 15 2 78 5 80 6 2046 | 3 3 2 1 1 2 3 3 | 0 1281 3 0 0 145 1083 | 1 1 0 0 | 0 876 0 15 30 100 730 | 2 2 2 2 2 2 2 2 2 | 0 3 1205 3 43 3 5 2 52 2 173 3 948 3 | 0 891 25 27 32 144 663 | 3 3 3 3 3 3 | 364 1339 17 15 42 120 1109 | 31 31 27 19 19 27 30 |
| Average Number of Days from Initial Inspection Request (act. 110) to Initial Assessment (act. 107) # of cases 0 0 0 0 0 0 0 0 0 0 0 0 0 0 0 0 0 0 | RESIDENTIAL WITH INJUNCTION (EXCLUDING COUNTY PROPERTIES) Average Number of Days from Intake (open date) to Initial Inspection Request (act. 110) / # of cases Average Number of Days from Initial Inspection Request (act. 110) to Closing Cases closed Average Number of Days from Initial Inspection Request (act. 110) to Initial Assessment (act. 107) / # of cases Average Number of Days from Initial Assessment (act. 107) to Title Search (act. N5) / # of cases Average Number of Days from Title Search (act. N5) to NOV Mailed (act.119) / # of cases Average Number of Days from NOV Mailed (act.119) to Hearing (act. 66/52B) / # of cases Average Number of Days from Hearing (act. 66/52B) to Case Closed / # of cases | 14 656 6 10 42 90 508 | 1 1 1 1 1 1 1 1 1 1 | Nov-2009 0 638 12 9 41 110 465 Nov-2009 | 3 3 3 3 3 | Dec-2009 0 747 7 29 40 148 549 Dec-2009 | 2 2 1 1 2 2 | Jan-2010 0 0 0 0 0 0 Jan-2010 | 0 0 0 0 0 0 0 0 0 | Feb-2010 2 613 47 8 35 103 420 Feb-2010 | 3 3 3 3 3 3 3 3 3 3 3 3 3 3 3 3 3 3 3 | 906 2294 2 22 40 75 2065 | 1 2 | 1270 6 1725 6 8 5 16 2 59 2 124 5 1548 6 Apr-2010 | 6 2 6 2258 5 2 2 15 2 78 5 80 6 2046 | 3 3 2 1 1 2 3 3 | 0 1281 3 0 0 145 1083 | 1 1 0 0 1 1 | 0 876 0 15 30 100 730 | 2 2 2 2 2 2 2 2 | 0 3 1205 3 43 3 5 2 52 2 173 3 948 3 Aug-2010 | 0 891 25 27 32 144 663 | 3 3 3 3 3 3 | 364 1339 17 15 42 120 1109 YTD TOTAL | 31 31 27 19 19 27 30 |
| Average Number of Days from Initial Assessment (act. 107) to Title Search (act. N5) / # of cases 0 0 0 0 0 0 0 0 0 0 0 0 0 0 0 0 0 0 | RESIDENTIAL WITH INJUNCTION (EXCLUDING COUNTY PROPERTIES) Average Number of Days from Initake (open date) to Initial Inspection Request (act. 110) / # of cases Average Number of Days from Initial Inspection Request (act. 110) to Closing Cases closed Average Number of Days from Initial Inspection Request (act. 110) to Initial Assessment (act. 107) / # of cases Average Number of Days from Initial Assessment (act. 107) to Title Search (act. N5) / # of cases Average Number of Days from Title Search (act. N5) to NOV Mailed (act.119) / # of cases Average Number of Days from NOV Mailed (act.119) to Hearing (act. 66/52B) / # of cases Average Number of Days from Hearing (act. 66/52B) to Case Closed / # of cases RESIDENTIAL NO INJUNCTION (COUNTY PROPERTIES) Average Number of Days from Intake (open date) to Initial Inspection Request (act. 110) / # of cases | 14 656 6 10 42 90 508 Oct-2009 | 1 | Nov-2009 0 638 12 9 41 110 465 Nov-2009 | 3 3 3 3 3 3 3 | Dec-2009 0 747 7 29 40 148 549 Dec-2009 | 0 | 0 0 0 0 0 0 0 0 0 0 0 0 0 0 | 0 | Feb-2010 2 613 47 8 35 103 420 Feb-2010 0 | 3 3 3 3 3 3 3 3 3 3 3 3 3 3 3 3 3 3 3 | 906 2294 2 2 22 40 75 2065 0 | 1 2 3 | 1270 6 1725 6 8 5 16 2 59 2 124 5 1548 6 Apr-2010 | 6 2 6 2258 5 2 2 15 2 78 5 80 6 2046 May-20 0 0 | 3 3 2 1 1 1 2 3 3 100 0 | 0 1281 3 0 0 145 1083 Jun-2010 | 1 1 0 0 1 1 1 | 0 876 0 15 30 100 730 Jul-2010 | 2 2 2 2 2 2 2 0 0 | 0 3 1205 3 43 3 5 2 52 2 173 3 948 3 Aug-2010 0 0 | 0 891 25 27 32 144 663 Sep-201 | 3 3 3 3 3 3 3 | 364 1339 17 15 42 120 1109 YTD TOTAL 0 | 31 31 27 19 19 27 30 |
| Average Number of Days from Initial Assessment (act. 107) to Title Search (act. N5) / # of cases 0 0 0 0 0 0 0 0 0 0 0 0 0 0 0 0 0 0 | RESIDENTIAL WITH INJUNCTION (EXCLUDING COUNTY PROPERTIES) Average Number of Days from Initake (open date) to Initial Inspection Request (act. 110) / # of cases Average Number of Days from Initial Inspection Request (act. 110) to Closing Cases closed Average Number of Days from Initial Inspection Request (act. 110) to Initial Assessment (act. 107) / # of cases Average Number of Days from Initial Assessment (act. 107) to Title Search (act. N5) / # of cases Average Number of Days from Title Search (act. N5) to NOV Mailed (act.119) / # of cases Average Number of Days from NOV Mailed (act.119) to Hearing (act. 66/52B) / # of cases Average Number of Days from Hearing (act. 66/52B) to Case Closed / # of cases RESIDENTIAL NO INJUNCTION (COUNTY PROPERTIES) Average Number of Days from Intake (open date) to Initial Inspection Request (act. 110) / # of cases | 14 656 6 10 42 90 508 Oct-2009 | 1 | Nov-2009 0 638 12 9 41 110 465 Nov-2009 | 3 3 3 3 3 3 3 | Dec-2009 0 747 7 29 40 148 549 Dec-2009 | 0 | 0 0 0 0 0 0 0 0 0 0 0 0 0 0 | 0 | Feb-2010 2 613 47 8 35 103 420 Feb-2010 0 | 3 3 3 3 3 3 3 3 3 3 3 3 3 3 3 3 3 3 3 | 906 2294 2 2 22 40 75 2065 0 | 1 2 3 | 1270 6 1725 6 8 5 16 2 59 2 124 5 1548 6 Apr-2010 | 6 2 6 2258 5 2 2 15 2 78 5 80 6 2046 May-20 0 0 | 3 3 2 1 1 1 2 3 3 100 0 | 0 1281 3 0 0 145 1083 Jun-2010 | 1 1 0 0 1 1 1 | 0 876 0 15 30 100 730 Jul-2010 | 2 2 2 2 2 2 2 0 0 0 | 0 3 1205 3 43 3 5 2 52 2 173 3 948 3 Aug-2010 0 0 | 0 891 25 27 32 144 663 Sep-201 | 3 3 3 3 3 3 3 | 364 1339 17 15 42 120 1109 YTD TOTAL 0 | 31 31 27 19 19 27 30 |
| Average Number of Days from Title Search (act. 119) /# of cases 0 0 0 0 0 0 0 0 0 0 0 0 0 0 0 0 0 0 | RESIDENTIAL WITH INJUNCTION (EXCLUDING COUNTY PROPERTIES) Average Number of Days from Initake (open date) to Initial Inspection Request (act. 110) / # of cases Average Number of Days from Initial Inspection Request (act. 110) to Closing Cases closed Average Number of Days from Initial Inspection Request (act. 110) to Initial Assessment (act. 107) / # of cases Average Number of Days from Initial Assessment (act. 107) to Title Search (act. N5) / # of cases Average Number of Days from Title Search (act. N5) to NOV Mailed (act.119) / # of cases Average Number of Days from NOV Mailed (act.119) to Hearing (act. 66/52B) / # of cases Average Number of Days from Hearing (act. 66/52B) to Case Closed / # of cases RESIDENTIAL NO INJUNCTION (COUNTY PROPERTIES) Average Number of Days from Initial Inspection Request (act. 110) / # of cases Average Number of Days from Initial Inspection Request (act. 110) to Closing Cases closed | 14 656 6 10 42 90 508 Oct-2009 | 1 | Nov-2009 0 638 12 9 41 110 465 Nov-2009 0 | 3 3 3 3 3 3 3 | Dec-2009 0 747 7 29 40 148 549 Dec-2009 0 | 0 | 0 0 0 0 0 0 0 0 0 0 0 0 0 0 0 0 0 | 0 | Feb-2010 2 613 47 8 35 103 420 Feb-2010 0 | 3 3 3 3 3 3 3 3 3 3 3 3 3 3 3 3 3 3 3 | 906 2294 2 2 22 40 75 2065 ar-2010 0 | 1 2 3 | 1270 | 6 2 6 2258 5 2 2 15 2 78 5 80 6 2046 May-20 0 0 0 0 | 3 3 2 1 1 1 2 3 3 100 0 | 0 1281 3 0 0 145 1083 Jun-2010 | 1 1 0 0 1 1 1 | 0 876 0 15 30 100 730 Jul-2010 0 | 2 2 2 2 2 2 2 0 0 0 | 0 3 1205 3 43 3 5 2 52 2 173 3 948 3 Aug-2010 0 0 | 0 891 25 27 32 144 663 Sep-201 | 3 3 3 3 3 3 3 | 364 1339 17 15 42 120 1109 YTD TOTAL 0 | 31 31 27 19 19 27 30 |
| Average Number of Days from Initial Inspection Request (act. 110) to Closing Cases Closed / # of cases | RESIDENTIAL WITH INJUNCTION (EXCLUDING COUNTY PROPERTIES) Average Number of Days from Initake (open date) to Initial Inspection Request (act. 110) / # of cases Average Number of Days from Initial Inspection Request (act. 110) to Closing Cases closed Average Number of Days from Initial Inspection Request (act. 110) to Initial Assessment (act. 107) / # of cases Average Number of Days from Initial Assessment (act. 107) to Title Search (act. N5) / # of cases Average Number of Days from Title Search (act. N5) to NOV Mailed (act.119) / # of cases Average Number of Days from NOV Mailed (act.119) to Hearing (act. 66/52B) / # of cases Average Number of Days from Hearing (act. 66/52B) to Case Closed / # of cases RESIDENTIAL NO INJUNCTION (COUNTY PROPERTIES) Average Number of Days from Initial Inspection Request (act. 110) / # of cases Average Number of Days from Initial Inspection Request (act. 110) to Closing Cases closed Average Number of Days from Initial Inspection Request (act. 110) to Initial Assessment (act. 107) / # of cases | 14 656 6 10 42 90 508 Ocr-2009 | 1 | Nov-2009 0 638 12 9 41 110 465 Nov-2009 0 | 3 3 3 3 3 3 3 | Dec-2009 0 747 7 29 40 148 549 Dec-2009 0 | 0 | 0 0 0 0 0 0 0 0 0 0 0 0 0 0 0 0 0 0 0 | 0 | Feb-2010 2 613 47 8 35 103 420 Feb-2010 0 | 3 3 3 3 3 3 3 3 3 3 3 3 3 3 3 3 3 3 3 | 906 2294 2 22 40 75 2065 ar-2010 0 | 1 2 3 | 1270 | 6 2 6 2258 5 2 2 15 2 78 5 80 6 2046 May-20 0 0 0 0 | 3 3 3 2 1 1 1 2 3 3 3 10 0 0 0 0 0 0 0 0 0 0 0 0 0 0 0 | 0 1281 3 0 0 145 1083 Jun-2010 | 1 1 0 0 1 1 1 0 0 0 0 0 0 0 0 0 0 0 0 0 | 0 876 0 15 30 100 730 Jul-2010 0 | 2 2 2 2 2 2 2 0 0 0 0 0 0 0 | 0 3 1205 3 1205 3 43 3 5 2 52 2 173 3 948 3 Aug-2010 0 0 0 0 | 0 891 25 27 32 144 663 Sep-201 | 3 3 3 3 3 3 3 0 | 364 1339 17 15 42 120 1109 YTD TOTAL 0 0 | 31 31 27 19 19 27 30 |
| Average Number of Days from Initial Inspection Request (act. 110) to Closing Cases Closed / # of cases | RESIDENTIAL WITH INJUNCTION (EXCLUDING COUNTY PROPERTIES) Average Number of Days from Initale (open date) to Initial Inspection Request (act. 110) / # of cases Average Number of Days from Initial Inspection Request (act. 110) to Closing Cases closed Average Number of Days from Initial Inspection Request (act. 110) to Initial Assessment (act. 107) / # of cases Average Number of Days from Initial Assessment (act. 107) to Title Search (act. N5) / # of cases Average Number of Days from Title Search (act. N5) to NOV Mailed (act.119) / # of cases Average Number of Days from NOV Mailed (act.119) to Hearing (act. 66/52B) / # of cases Average Number of Days from Hearing (act. 66/52B) to Case Closed / # of cases RESIDENTIAL NO INJUNCTION (COUNTY PROPERTIES) Average Number of Days from Initial Inspection Request (act. 110) / # of cases Average Number of Days from Initial Inspection Request (act. 110) to Closing Cases closed Average Number of Days from Initial Inspection Request (act. 110) to Initial Assessment (act. 107) / # of cases Average Number of Days from Initial Inspection Request (act. 110) to Title Search (act. N5) / # of cases | 14 656 6 10 42 90 508 Oct-2009 0 | 1 | Nov-2008 0 638 12 9 41 110 465 Nov-2009 0 0 | 3 3 3 3 3 3 3 0 0 | Dec-2009 0 747 7 29 40 148 549 Dec-2009 0 0 | 0 0 0 | Jan-2010 0 0 0 0 0 0 0 Jan-2010 0 0 0 0 0 0 0 0 0 0 | 0 0 0 0 0 | Feb-2010 2 613 47 8 35 103 420 Feb-2010 0 0 | 3 3 3 3 3 3 Ma | 906 2294 2 22 40 75 2065 ar-2010 0 | 1 2 3 3 0 0 0 0 0 0 0 0 0 0 0 0 0 0 0 0 0 | 1270 | 6 2 6 2258 5 2 2 15 2 78 5 80 6 2046 May-20 0 0 0 0 0 0 | 3 3 3 1 1 1 2 3 3 3 3 3 3 3 3 3 3 3 3 3 | 0 1281 3 0 0 145 1083 Jun-2010 0 0 | 1 1 0 0 1 1 1 | 0 876 0 15 30 100 730 <i>Jul-2010</i> 0 | 2 2 2 2 2 2 2 0 0 0 0 0 0 0 0 0 | 0 3 1205 3 1205 3 43 3 5 2 52 2 173 3 948 3 Aug-2010 0 0 0 0 0 0 | 0 891 25 27 32 144 663 Sep-201 0 | 3 3 3 3 3 3 3 0 0 | 364 1339 17 15 42 120 1109 YTD TOTAL 0 0 | 31 31 27 19 19 27 30 |
| Average Number of Days from Initial Inspection Request (act. 110) /# of cases 0 0 0 0 0 0 0 0 0 0 0 0 0 0 0 0 0 0 | RESIDENTIAL WITH INJUNCTION (EXCLUDING COUNTY PROPERTIES) Average Number of Days from Initale (open date) to Initial Inspection Request (act. 110) / # of cases Average Number of Days from Initial Inspection Request (act. 110) to Closing Cases closed Average Number of Days from Initial Inspection Request (act. 110) to Initial Assessment (act. 107) / # of cases Average Number of Days from Initial Assessment (act. 107) to Title Search (act. N5) / # of cases Average Number of Days from Title Search (act. N5) to NOV Mailed (act.119) / # of cases Average Number of Days from NOV Mailed (act.119) to Hearing (act. 66/52B) / # of cases Average Number of Days from Hearing (act. 66/52B) to Case Closed / # of cases RESIDENTIAL NO INJUNCTION (COUNTY PROPERTIES) Average Number of Days from Initial Inspection Request (act. 110) / # of cases Average Number of Days from Initial Inspection Request (act. 110) to Closing Cases closed Average Number of Days from Initial Inspection Request (act. 110) to Initial Assessment (act. 107) / # of cases Average Number of Days from Initial Assessment (act. 110) to Title Search (act. N5) / # of cases Average Number of Days from Initial Search (act. N5) to NOV Mailed (act.119) / # of cases | 14 656 6 10 42 90 508 Oct-2009 0 | 1 | Nov-2008 0 638 12 9 41 110 465 Nov-2009 0 0 | 3 3 3 3 3 3 3 0 0 | Dec-2009 0 747 7 29 40 148 549 Dec-2009 0 0 | 0 0 0 | Jan-2010 0 0 0 0 0 0 0 Jan-2010 0 0 0 0 0 0 0 0 0 0 | 0 0 0 0 0 | Feb-2010 2 613 47 8 35 103 420 Feb-2010 0 0 | 3 3 3 3 3 3 Ma | 906 2294 2 22 40 75 2065 ar-2010 0 | 1 2 3 3 0 0 0 0 0 0 0 0 0 0 0 0 0 0 0 0 0 | 1270 | 6 2 6 2258 5 2 2 15 2 78 5 80 6 2046 May-20 0 0 0 0 0 0 | 3 3 3 1 1 1 2 3 3 1 1 0 0 0 0 0 0 0 0 0 0 0 0 0 0 0 0 | 0 1281 3 0 0 145 1083 Jun-2010 0 0 | 1 1 0 0 1 1 1 | 0 876 0 15 30 100 730 <i>Jul-2010</i> 0 | 2 2 2 2 2 2 2 2 2 2 2 0 0 | 0 3 1205 3 1205 3 43 3 5 2 52 2 173 3 948 3 Aug-2010 0 0 0 0 0 0 | 0 891 25 27 32 144 663 Sep-201 0 | 3 3 3 3 3 3 3 0 0 | 364 1339 17 15 42 120 1109 YTD TOTAL 0 0 | 31 31 27 19 19 27 30 |
| Average Number of Days from Initial Inspection Request (act. 110) /# of cases 0 0 0 0 0 0 0 0 0 0 0 0 0 0 0 0 0 0 | Average Number of Days from Initial Inspection Request (act. 110) / # of cases Average Number of Days from Initial Inspection Request (act. 110) to Closing Cases closed Average Number of Days from Initial Inspection Request (act. 110) to Initial Assessment (act. 107) / # of cases Average Number of Days from Initial Assessment (act. 107) to Title Search (act. N5) / # of cases Average Number of Days from Title Search (act. N5) to NOV Mailed (act.119) / # of cases Average Number of Days from NOV Mailed (act.119) to Hearing (act. 66/52B) # of cases Average Number of Days from Hearing (act. 66/52B) to Case Closed / # of cases RESIDENTIAL NO INJUNCTION (COUNTY PROPERTIES) Average Number of Days from Initial Inspection Request (act. 110) / # of cases Average Number of Days from Initial Inspection Request (act. 110) to Closing Cases closed Average Number of Days from Initial Inspection Request (act. 110) to Initial Assessment (act. 107) / # of cases Average Number of Days from Initial Assessment (act. 107) to Title Search (act. N5) / # of cases Average Number of Days from Initial Assessment (act. 107) to Title Search (act. N5) / # of cases Average Number of Days from Initial Assessment (act. 107) to Title Search (act. N5) / # of cases Average Number of Days from Title Search (act. N5) to NOV Mailed (act.119) / # of cases | 14 656 6 10 42 90 508 Oct-2009 0 0 0 0 0 0 0 0 0 | 0 | Nov-2009 0 638 12 9 41 110 465 Nov-2009 0 0 0 0 | 3 3 3 3 3 3 3 0 0 | Dec-2009 0 747 7 29 40 148 549 Dec-2009 0 0 0 0 | 0 0 0 0 0 | Jan-2010 0 0 0 0 0 0 0 Jan-2010 0 0 0 0 0 0 0 0 0 0 0 0 | 0 0 0 0 0 0 0 | Feb-2010 2 613 47 8 35 103 420 Feb-2010 0 0 0 0 | 3 3 3 3 3 3 3 3 4 Ma | 906 2294 2 22 40 75 2065 ar-2010 0 0 0 0 | 1 2 3 3 0 0 0 0 0 0 0 0 0 0 0 0 0 0 0 0 0 | 1270 | 6 2 6 2258 5 2 2 15 2 78 5 80 6 2046 | 3 3 3 1 1 1 2 2 3 3 1 0 0 0 0 0 0 0 0 0 0 0 0 0 0 0 0 0 | 0 1281 3 0 0 145 1083 Jun-2010 0 0 0 0 | 0 | 0 876 0 15 30 100 730 0 0 0 | 2 2 2 2 2 2 2 2 2 2 0 0 0 | 0 3 1205 3 43 3 5 2 52 2 173 3 948 3 Aug-2010 0 0 0 0 0 0 0 0 0 0 | 0 891 25 27 32 144 663 Sep-201 0 0 | 3 3 3 3 3 3 3 0 0 0 | 364 1339 17 15 42 120 1109 YTD TOTAL 0 0 0 0 | 31 31 277 199 199 277 300 0 0 0 0 0 0 0 0 0 0 0 0 0 0 0 0 0 |
| Average Number of Days from Initial Inspection Request (act. 110) to Closing Cases closed 0 0 0 0 0 0 0 0 0 0 0 0 0 0 0 0 0 0 0 | Average Number of Days from Initial Inspection Request (act. 110) / # of cases Average Number of Days from Initial Inspection Request (act. 110) to Closing Cases closed Average Number of Days from Initial Inspection Request (act. 110) to Initial Assessment (act. 107) / # of cases Average Number of Days from Initial Assessment (act. 107) to Title Search (act. N5) / # of cases Average Number of Days from Title Search (act. N5) to NOV Mailed (act.119) / # of cases Average Number of Days from NOV Mailed (act.119) to Hearing (act. 66/52B) # of cases Average Number of Days from Hearing (act. 66/52B) to Case Closed / # of cases RESIDENTIAL NO INJUNCTION (COUNTY PROPERTIES) Average Number of Days from Initial Inspection Request (act. 110) / # of cases Average Number of Days from Initial Inspection Request (act. 110) to Closing Cases closed Average Number of Days from Initial Inspection Request (act. 110) to Initial Assessment (act. 107) / # of cases Average Number of Days from Initial Assessment (act. 107) to Title Search (act. N5) / # of cases Average Number of Days from Initial Assessment (act. 107) to Title Search (act. 110) / # of cases Average Number of Days from Initial Assessment (act. 107) to Title Search (act. 110) / # of cases Average Number of Days from Title Search (act. N5) to NOV Mailed (act.119) / # of cases Average Number of Days from Title Search (act. N5) to NOV Mailed (act.119) / # of cases Average Number of Days from NOV Mailed (act.119) to Hearing (act. 66/52B) / # of cases | 14 656 6 10 42 90 508 Oct-2009 0 0 0 0 0 0 0 0 0 | 0 | Nov-2009 0 638 12 9 41 110 465 Nov-2009 0 0 0 0 | 3 3 3 3 3 3 3 0 0 | Dec-2009 0 747 7 29 40 148 549 Dec-2009 0 0 0 0 | 0 0 0 0 0 | Jan-2010 0 0 0 0 0 0 0 Jan-2010 0 0 0 0 0 0 0 0 0 0 0 0 | 0 0 0 0 0 0 0 | Feb-2010 2 613 47 8 35 103 420 Feb-2010 0 0 0 0 | 3 3 3 3 3 3 3 3 4 Ma | 906 2294 2 22 40 75 2065 ar-2010 0 0 0 0 | 1 2 3 3 0 0 0 0 0 0 0 0 0 0 0 0 0 0 0 0 0 | 1270 | 6 2 6 2258 5 2 7 15 2 78 5 80 6 2046 | 3 3 3 2 1 1 1 2 2 3 3 1 1 0 0 0 0 0 0 0 0 0 0 0 0 0 0 0 0 | 0 1281 3 0 0 145 1083 Jun-2010 0 0 0 0 | 0 | 0 876 0 15 30 100 730 730 0 0 0 | 2 2 2 2 2 2 2 2 2 2 0 0 0 0 | 0 3 1205 3 1205 3 43 3 5 2 52 2 173 3 948 3 Aug-2010 0 0 0 0 0 0 0 0 0 0 0 0 0 0 | 0 891 25 27 32 144 663 Sep-201 0 0 | 3 3 3 3 3 3 3 0 0 0 | 364 1339 17 15 42 120 1109 YTD TOTAL 0 0 0 0 0 0 | 31 31 27 19 19 27 30 0 0 0 0 |
| Average Number of Days from Initial Inspection Request (act. 110) to Initial Assessment (act. 107) /# of cases 0 0 0 0 0 0 0 0 0 0 0 0 0 0 0 0 0 0 | RESIDENTIAL WITH INJUNCTION (EXCLUDING COUNTY PROPERTIES) Average Number of Days from Initial Inspection Request (act. 110) / # of cases Average Number of Days from Initial Inspection Request (act. 110) to Closing Cases closed Average Number of Days from Initial Inspection Request (act. 110) to Initial Assessment (act. 107) / # of cases Average Number of Days from Initial Assessment (act. 107) to Title Search (act. N5) / # of cases Average Number of Days from Title Search (act. N5) to NOV Mailed (act.119) / # of cases Average Number of Days from NOV Mailed (act.119) to Hearing (act. 66/52B) / # of cases Average Number of Days from Hearing (act. 66/52B) to Case Closed / # of cases RESIDENTIAL NO INJUNCTION (COUNTY PROPERTIES) Average Number of Days from Initial Inspection Request (act. 110) / # of cases Average Number of Days from Initial Inspection Request (act. 110) to Closing Cases closed Average Number of Days from Initial Assessment (act. 110) to Initial Assessment (act. 107) / # of cases Average Number of Days from Initial Assessment (act. 107) to Title Search (act. N5) / # of cases Average Number of Days from Initial Assessment (act. 107) to Title Search (act. 119) / # of cases Average Number of Days from Title Search (act. N5) to NOV Mailed (act.119) / # of cases Average Number of Days from NOV Mailed (act.119) to Hearing (act. 66/52B) / # of cases Average Number of Days from NOV Mailed (act.119) to Country Properties) | 14 656 6 10 42 90 508 Oct-2009 | 0 | Nov-2009 0 638 12 9 41 110 465 Nov-2009 0 0 0 0 | 3 3 3 3 3 3 3 0 0 | Dec-2009 0 747 7 29 40 148 549 Dec-2009 0 0 0 0 Dec-2009 | 0 0 0 0 0 | Jan-2010 0 0 0 0 0 0 0 Jan-2010 0 0 Jan-2010 Jan-2010 | 0 0 0 0 0 0 0 | Feb-2010 2 613 47 8 35 103 420 Feb-2010 0 0 0 Feb-2010 | 3 3 3 3 3 3 3 3 4 Ma | 906 2294 2 2 2 40 75 2065 ar-2010 0 0 0 0 0 0 0 0 0 | 1 2 3 3 0 0 0 0 0 0 0 0 0 0 0 0 0 0 0 0 0 | 1270 | 6 2 6 2258 5 2 15 2 78 5 80 6 2046 0 0 0 0 0 0 0 0 0 0 0 0 0 0 0 0 0 0 0 | 3 3 3 2 1 1 1 2 2 3 3 3 0 0 0 0 0 0 0 0 0 0 0 0 0 0 0 | 0 1281 3 0 0 145 1083 Jun-2010 0 0 0 0 | 0 | 0 876 0 15 30 100 730 0 0 0 0 0 0 0 | 2 2 2 2 2 2 2 2 2 2 2 2 0 0 0 0 0 | 0 3 1205 3 1205 3 43 3 5 2 52 2 173 3 948 3 Aug-2010 0 0 0 0 0 0 0 0 0 0 0 0 0 0 0 0 0 0 | 0 891 25 27 32 144 663 Sep-201 0 0 | 3 3 3 3 3 3 3 0 0 0 | 364 1339 17 15 42 120 1109 YTD TOTAL 0 0 0 0 10 10 10 10 10 10 10 10 10 10 1 | 31 31 31 277 31 31 31 31 31 31 31 31 31 31 31 31 31 |
| Average Number of Days from Initial Assessment (act. 107) to Title Search (act. N5) /# of cases 0 0 0 0 0 0 0 0 0 0 0 0 0 0 0 0 0 0 | Average Number of Days from Initial Inspection Request (act. 110) to Closing Cases closed Average Number of Days from Initial Inspection Request (act. 110) to Closing Cases closed Average Number of Days from Initial Inspection Request (act. 110) to Initial Assessment (act. 107) / # of cases Average Number of Days from Initial Assessment (act. 107) to Title Search (act. N5) / # of cases Average Number of Days from Title Search (act. N5) to NOV Mailed (act.119) / # of cases Average Number of Days from NOV Mailed (act.119) to Hearing (act. 66/52B) # of cases Average Number of Days from Hearing (act. 66/52B) to Case Closed / # of cases RESIDENTIAL NO INJUNCTION (COUNTY PROPERTIES) Average Number of Days from Initial Inspection Request (act. 110) / # of cases Average Number of Days from Initial Inspection Request (act. 110) to Closing Cases closed Average Number of Days from Initial Inspection Request (act. 110) to Title Search (act. 107) / # of cases Average Number of Days from Initial Assessment (act. 107) to Title Search (act. N5) / # of cases Average Number of Days from Initial Search (act. N5) to NOV Mailed (act.119) / # of cases Average Number of Days from Title Search (act. N5) to NOV Mailed (act.119) / # of cases Average Number of Days from NOV Mailed (act.119) to Hearing (act. 66/52B) / # of cases Average Number of Days from Nov Mailed (act.119) to Hearing (act. 66/52B) / # of cases Average Number of Days from Hearing (act. 66/52B) to Case Closed / # of cases Average Number of Days from Hearing (act. 66/52B) to Case Closed / # of cases Average Number of Days from Hearing (act. 66/52B) to Case Closed / # of cases Average Number of Days from Hearing (act. 66/52B) to Case Closed / # of cases Average Number of Days from Hearing (act. 66/52B) to Case Closed / # of cases Average Number of Days from Hearing (act. 66/52B) to Case Closed / # of cases Average Number of Days from Hearing (act. 66/52B) to Case Closed / # of cases | 14 656 6 10 42 90 508 Oct-2009 0 0 0 0 0 Oct-2009 Oct-2 | 0 | Nov-2009 0 638 12 9 41 110 465 Nov-2009 0 0 0 Nov-2009 0 | 3 3 3 3 3 3 3 0 0 0 0 | Dec-2009 0 747 7 29 40 148 549 Dec-2009 0 0 0 0 0 0 0 0 0 0 0 0 0 0 0 0 0 | 0 0 0 0 0 0 0 | Jan-2010 0 0 0 0 0 0 0 Jan-2010 0 0 Jan-2010 0 0 Jan-2010 0 0 0 0 0 0 0 0 0 0 0 0 | 0 0 0 0 0 0 0 | Feb-2010 2 613 47 8 35 103 420 Feb-2010 0 0 0 0 Feb-2010 0 0 | 3 3 3 3 3 3 3 3 3 3 3 3 3 3 3 3 3 3 3 | 906 2294 2 2 24 40 75 2065 0 0 0 0 0 0 0 0 0 0 0 0 0 0 0 0 0 0 | 1 2 3 3 0 0 0 0 0 0 0 0 0 0 0 0 0 0 0 0 0 | 1270 | 6 2 6 2258 5 2 2 15 2 78 5 80 6 2046 | 3 3 3 2 1 1 1 2 2 3 3 3 0 0 0 0 0 0 0 0 0 0 0 0 0 0 0 | 0 1281 3 0 0 145 1083 Jun-2010 0 0 0 Jun-2010 0 | 0 0 | 0 876 0 15 30 100 730 0 0 0 0 0 | 2 2 2 2 2 2 2 2 2 2 2 2 0 0 0 0 | 0 3 1205 3 1205 3 43 3 5 2 52 2 173 3 948 3 Aug-2010 0 0 0 0 0 0 0 0 0 Aug-2010 0 0 | 0 891 25 27 32 144 663 Sep-201 0 0 | 3 3 3 3 3 3 3 3 3 3 3 3 3 3 3 3 3 3 3 | 364 1339 17 15 42 120 1109 YTD TOTAL 0 0 0 0 10 0 TOTAL 0 0 0 0 0 | 31 31 31 277 319 199 277 300 0 0 0 0 0 0 0 0 0 0 0 0 0 0 0 0 0 |
| Average Number of Days from Title Search (act. N5) to NOV Mailed (act.119) / # of cases 0 0 0 0 0 0 0 0 0 0 0 0 0 0 0 0 0 0 | RESIDENTIAL WITH INJUNCTION (EXCLUDING COUNTY PROPERTIES) Average Number of Days from Initial Inspection Request (act. 110) to Closing Cases closed Average Number of Days from Initial Inspection Request (act. 110) to Initial Assessment (act. 107) / # of cases Average Number of Days from Initial Inspection Request (act. 110) to Title Search (act. N5) / # of cases Average Number of Days from Initial Assessment (act. N5) to NOV Mailed (act.119) / # of cases Average Number of Days from NOV Mailed (act.119) to Hearing (act. 66/52B) / # of cases Average Number of Days from NOV Mailed (act.119) to Hearing (act. 66/52B) / # of cases Average Number of Days from Hearing (act. 66/52B) to Case Closed / # of cases RESIDENTIAL NO INJUNCTION (COUNTY PROPERTIES) Average Number of Days from Initial Inspection Request (act. 110) to Closing Cases closed Average Number of Days from Initial Inspection Request (act. 110) to Closing Cases closed Average Number of Days from Initial Assessment (act. 107) to Title Search (act. N5) / # of cases Average Number of Days from Initial Assessment (act. 107) to Title Search (act. 119) / # of cases Average Number of Days from Initial Assessment (act. 110) to Hearing (act. 66/52B) / # of cases Average Number of Days from NOV Mailed (act.119) to Hearing (act. 66/52B) / # of cases Average Number of Days from Hearing (act. 66/52B) to Case Closed / # of cases Average Number of Days from Hearing (act. 66/52B) to Case Closed / # of cases Average Number of Days from Inital Inspection Request (act. 110) / # of cases Average Number of Days from Initial Inspection Request (act. 110) / # of cases | 14 656 6 10 42 90 508 Oct-2009 0 0 0 Oct-2009 | 0 | Nov-2009 0 638 12 9 41 110 465 Nov-2009 0 0 0 Nov-2009 0 | 3 3 3 3 3 3 3 0 0 0 0 | Dec-2009 0 747 7 29 40 148 549 Dec-2009 0 0 0 0 0 0 0 0 0 0 0 0 0 0 0 0 0 | 0 | Jan-2010 0 0 0 0 0 0 0 Jan-2010 0 0 Jan-2010 0 0 Jan-2010 0 0 0 0 0 0 0 0 0 0 0 0 | 0 0 0 0 0 0 0 | Feb-2010 2 613 47 8 35 103 420 Feb-2010 0 0 0 0 Feb-2010 0 0 | 3 3 3 3 3 3 3 3 3 3 3 3 3 3 3 3 3 3 3 | 906 2294 2 2 24 40 75 2065 0 0 0 0 0 0 0 0 0 0 0 0 0 0 0 0 0 0 | 1 2 3 3 0 0 0 0 0 0 0 0 0 0 0 0 0 0 0 0 0 | 1270 | 6 2 6 2258 5 2 15 2 78 5 80 6 2046 | 3 3 3 2 1 1 1 2 2 3 3 3 3 0 0 0 0 0 0 0 0 0 0 0 0 0 0 | 0 1281 3 0 0 145 1083 Jun-2010 0 0 0 Jun-2010 0 | 0 0 | 0 876 0 15 30 100 730 0 0 0 0 0 | 2 2 2 2 2 2 2 2 2 2 0 0 0 0 0 0 0 0 0 0 | 0 3 1205 3 1205 3 43 3 5 2 52 2 173 3 948 3 Aug-2010 0 0 0 0 0 0 0 0 0 Aug-2010 0 0 | 0 891 25 27 32 144 663 Sep-201 0 0 | 3 3 3 3 3 3 3 3 3 3 3 3 3 3 3 3 3 3 3 | 364 1339 17 15 42 120 1109 YTD TOTAL 0 0 0 0 10 0 TOTAL 0 0 0 0 0 0 0 0 0 0 0 0 0 0 0 0 0 0 0 | 31 31 27 19 19 22 30 0 0 0 0 0 |
| Average Number of Days from NOV Mailed (act.119) to Hearing (act. 66/52B) / # of cases 0 0 0 0 0 0 0 0 0 0 0 0 0 0 0 0 0 0 | RESIDENTIAL WITH INJUNCTION (EXCLUDING COUNTY PROPERTIES) Average Number of Days from Initale (open date) to Initial Inspection Request (act. 110) / # of cases Average Number of Days from Initial Inspection Request (act. 110) to Closing Cases closed Average Number of Days from Initial Inspection Request (act. 110) to Initial Assessment (act. 107) / # of cases Average Number of Days from Initial Assessment (act. 107) to Title Search (act. N5) / # of cases Average Number of Days from NOV Mailed (act. 119) to Hearing (act. 66/52B) / # of cases Average Number of Days from NOV Mailed (act.119) to Hearing (act. 66/52B) / # of cases Average Number of Days from Hearing (act. 66/52B) to Case Closed / # of cases RESIDENTIAL NO INJUNCTION (COUNTY PROPERTIES) Average Number of Days from Initial Inspection Request (act. 110) to Closing Cases closed Average Number of Days from Initial Inspection Request (act. 110) to Closing Cases closed Average Number of Days from Initial Assessment (act. 107) to Title Search (act. N5) / # of cases Average Number of Days from Title Search (act. N5) to NOV Mailed (act.119) # of cases Average Number of Days from NOV Mailed (act.119) to Hearing (act. 66/52B) / # of cases Average Number of Days from Hearing (act. 66/52B) to Case Closed / # of cases Average Number of Days from Hearing (act. 66/52B) to Case Closed / # of cases Average Number of Days from Initial Inspection Request (act. 110) to Closing Cases closed Average Number of Days from Initial Inspection Request (act. 110) to Closing Cases closed Average Number of Days from Initial Inspection Request (act. 110) to Closing Cases closed Average Number of Days from Initial Inspection Request (act. 110) to Initial Assessment (act. 107) / # of cases | 14 656 6 10 42 90 508 Oct-2009 0 0 0 Oct-2009 | 0 | Nov-2009 0 638 12 9 41 110 465 Nov-2009 0 0 0 Nov-2009 0 | 3 3 3 3 3 3 3 0 0 0 0 | Dec-2009 0 747 7 29 40 148 549 Dec-2009 0 0 0 0 0 0 0 0 0 0 0 0 0 0 0 0 0 | 0 | Jan-2010 0 0 0 0 0 0 0 Jan-2010 0 0 Jan-2010 0 0 0 Jan-2010 0 0 0 0 0 0 0 0 0 0 0 0 | 0 0 0 0 0 0 0 | Feb-2010 2 613 47 8 35 103 420 Feb-2010 0 0 0 0 0 0 0 0 0 0 0 0 0 0 0 0 0 | 3 3 3 3 3 3 3 3 3 3 3 3 3 3 3 3 3 3 3 | 906 2294 2 2 22 40 75 0 0 0 0 0 0 0 0 0 0 0 0 0 0 0 0 0 0 | 1 2 3 3 0 0 0 0 0 0 0 0 0 0 0 0 0 0 0 0 0 | 1270 | 6 2 6 2258 5 2 15 2 78 5 80 6 2046 | 3 3 3 2 1 1 1 2 2 3 3 3 3 0 0 0 0 0 0 0 0 0 0 0 0 0 0 | 0 1281 3 0 0 145 1083 Jun-2010 0 0 0 Jun-2010 0 0 | 0 0 0 0 | 0 876 0 115 30 100 730 0 0 0 0 0 0 0 0 0 0 0 | 2 2 2 2 2 2 2 2 2 2 0 0 0 0 0 0 0 0 0 0 | 0 3 1205 3 1205 3 43 3 5 2 52 2 173 3 948 3 Aug-2010 0 0 0 0 0 0 0 0 0 0 0 0 0 0 0 0 0 0 | 0 891 25 27 32 144 663 Sep-201 0 0 | 3 3 3 3 3 3 3 3 3 3 3 3 3 3 3 3 3 3 3 | 364 1339 17 15 42 120 1109 YTD TOTAL 0 0 0 0 10 0 TOTAL 0 0 0 0 0 0 0 0 0 0 0 0 0 0 0 0 0 0 0 | 31 31 27 19 19 22 30 0 0 0 0 0 |
| | RESIDENTIAL WITH INJUNCTION (EXCLUDING COUNTY PROPERTIES) Average Number of Days from Initale (open date) to Initial Inspection Request (act. 110) / # of cases Average Number of Days from Initial Inspection Request (act. 110) to Closing Cases closed Average Number of Days from Initial Inspection Request (act. 110) to Initial Assessment (act. 107) / # of cases Average Number of Days from Initial Assessment (act. 107) to Title Search (act. N5) / # of cases Average Number of Days from NOV Mailed (act. 119) to Hearing (act. 66/52B) / # of cases Average Number of Days from NOV Mailed (act.119) to Hearing (act. 66/52B) / # of cases Average Number of Days from Hearing (act. 66/52B) to Case Closed / # of cases RESIDENTIAL NO INJUNCTION (COUNTY PROPERTIES) Average Number of Days from Initial Inspection Request (act. 110) to Closing Cases closed Average Number of Days from Initial Inspection Request (act. 110) to Closing Cases closed Average Number of Days from Initial Assessment (act. 107) to Title Search (act. N5) / # of cases Average Number of Days from Title Search (act. N5) to NOV Mailed (act.119) # of cases Average Number of Days from NOV Mailed (act.119) to Hearing (act. 66/52B) / # of cases Average Number of Days from Hearing (act. 66/52B) to Case Closed / # of cases Average Number of Days from Hearing (act. 66/52B) to Case Closed / # of cases Average Number of Days from Initial Inspection Request (act. 110) to Closing Cases closed Average Number of Days from Initial Inspection Request (act. 110) to Closing Cases closed Average Number of Days from Initial Inspection Request (act. 110) to Closing Cases closed Average Number of Days from Initial Inspection Request (act. 110) to Initial Assessment (act. 107) / # of cases | 14 656 6 10 42 90 508 Oct-2009 0 0 0 Oct-2009 0 0 0 | 0 | Nov-2009 0 638 12 9 41 110 465 Nov-2009 0 0 0 Nov-2009 0 0 0 0 0 0 0 0 0 0 0 0 0 0 0 0 0 | 3 3 3 3 3 3 3 3 0 0 0 0 0 0 0 | Dec-2009 0 747 7 29 40 148 549 Dec-2009 0 0 0 0 0 0 0 0 0 0 0 0 0 0 0 0 0 | 0 | Jan-2010 0 0 0 0 0 0 0 Jan-2010 0 0 Jan-2010 0 Jan-2010 0 Jan-2010 | 0 0 0 0 0 0 0 | Feb-2010 2 613 47 8 35 103 420 Feb-2010 0 0 0 0 0 0 0 0 0 0 0 0 0 0 0 0 0 | 3 3 3 3 3 3 3 3 3 3 3 3 3 3 3 3 3 3 3 | 906 2294 2 2 22 40 75 0 0 0 0 0 0 0 0 0 0 0 0 0 0 0 0 | 1 2 3 3 0 0 0 0 0 0 0 0 0 0 0 0 0 0 0 0 0 | 1270 | 6 2 6 2258 5 2 15 2 78 5 80 6 2046 | 3 3 3 2 1 1 1 2 2 3 3 3 3 0 0 0 0 0 0 0 0 0 0 0 0 0 0 | 0 1281 3 0 0 145 1083 Jun-2010 0 0 0 Jun-2010 0 0 0 | 0 0 0 0 | 0 876 0 15 30 100 730 0 0 0 0 0 0 0 0 0 0 0 0 0 | 2 2 2 2 2 2 2 2 2 2 2 2 0 0 0 0 0 0 0 0 | 0 3 1205 3 1205 3 43 3 5 2 52 2 173 3 948 3 Aug-2010 0 0 0 0 0 0 0 0 0 0 0 0 0 0 0 0 0 0 | 0 891 25 27 32 144 663 Sep-201 0 0 0 0 Sep-201 0 | 3 3 3 3 3 3 3 3 3 3 3 3 3 3 3 3 3 3 3 | 364 1339 17 15 42 120 1109 YTD TOTAL 0 0 0 0 0 0 0 0 0 0 0 0 0 0 0 0 0 0 0 | 31 31 27 30 30 30 30 30 30 30 30 30 30 30 30 30 |
| Average Number of Days from Hearing (act. 66/52B) to Case Closed / # of cases 0 0 0 0 0 0 0 0 0 0 0 0 0 0 0 0 0 0 | RESIDENTIAL WITH INJUNCTION (EXCLUDING COUNTY PROPERTIES) Average Number of Days from Initial Inspection Request (act. 110) to Closing Cases closed Average Number of Days from Initial Inspection Request (act. 110) to Initial Assessment (act. 107) / # of cases Average Number of Days from Initial Inspection Request (act. 110) to Title Search (act. N5) / # of cases Average Number of Days from Initial Assessment (act. N5) to NOV Mailed (act.119) / # of cases Average Number of Days from NOV Mailed (act.119) to Hearing (act. 66/52B) / # of cases Average Number of Days from NOV Mailed (act.119) to Hearing (act. 66/52B) / # of cases Average Number of Days from Hearing (act. 66/52B) to Case Closed / # of cases RESIDENTIAL NO INJUNCTION (COUNTY PROPERTIES) Average Number of Days from Initial Inspection Request (act. 110) to Closing Cases closed Average Number of Days from Initial Inspection Request (act. 110) to Closing Cases closed Average Number of Days from Initial Assessment (act. 107) to Title Search (act. N5) / # of cases Average Number of Days from Initial Assessment (act. 107) to Title Search (act. 119) / # of cases Average Number of Days from NOV Mailed (act.119) to Hearing (act. 66/52B) / # of cases Average Number of Days from Hearing (act. 66/52B) to Case Closed / # of cases Average Number of Days from Hearing (act. 66/52B) to Case Closed / # of cases Average Number of Days from Initial Inspection Request (act. 110) to Closing Cases closed Average Number of Days from Initial Inspection Request (act. 110) to Closing Cases closed Average Number of Days from Initial Inspection Request (act. 110) to Closing Cases closed Average Number of Days from Initial Inspection Request (act. 110) to Initial Assessment (act. 107) / # of cases Average Number of Days from Initial Inspection Request (act. 110) to Initial Assessment (act. 107) / # of cases Average Number of Days from Initial Inspection Request (act. 110) to Initial Assessment (act. 107) / # of cases | 14 656 6 10 42 90 508 Oct-2009 0 0 0 Oct-2009 0 0 0 0 0 0 0 0 0 0 0 0 0 0 0 0 0 0 | 0 | Nov-2009 0 638 12 9 41 110 465 Nov-2009 0 0 0 Nov-2009 0 0 0 0 0 0 0 0 0 0 0 0 0 0 0 0 0 | 3 3 3 3 3 3 3 3 0 0 0 0 0 0 0 | Dec-2009 0 747 7 29 40 148 549 Dec-2009 0 0 0 0 0 0 0 0 0 0 0 0 0 0 0 0 0 | 0 | Jan-2010 0 0 0 0 0 0 0 0 Jan-2010 0 0 Jan-2010 0 0 Jan-2010 0 0 Jan-2010 | 0 0 0 0 0 0 0 | Feb-2010 2 613 47 8 35 103 420 Feb-2010 0 0 0 0 0 0 0 0 0 0 0 0 0 0 0 0 0 | 3 3 3 3 3 3 3 3 3 3 3 3 3 3 3 3 3 3 3 | 906 22294 2 2 2 40 75 2065 0 0 0 0 0 0 0 0 0 0 0 0 0 0 0 0 0 0 | 1 2 3 3 0 0 0 0 0 0 0 0 0 0 0 0 0 0 0 0 0 | 1270 | 6 2 6 2258 5 2 15 2 78 5 80 6 2046 | 3 3 3 2 1 1 1 2 2 3 3 3 3 4 1 1 1 1 2 2 1 1 1 1 1 1 1 1 1 1 1 1 1 | 0 1281 3 0 0 145 1083 Jun-2010 0 0 0 Jun-2010 0 0 0 | 0 0 0 0 | 0 876 0 15 30 100 730 0 0 0 0 0 0 0 0 0 0 0 0 0 | 2 2 2 2 2 2 2 2 2 2 2 0 0 0 0 0 0 0 0 0 | 0 3 1205 3 1205 3 43 3 5 2 52 2 173 3 948 3 Aug-2010 0 0 0 0 0 0 0 0 0 0 0 0 0 0 0 0 0 0 | 0 891 25 27 32 144 663 Sep-201 0 0 0 0 Sep-201 0 | 3 3 3 3 3 3 3 3 3 3 3 3 3 3 3 3 3 3 3 | 364 1339 17 15 42 120 1109 YTD TOTAL 0 0 0 0 0 0 0 0 0 0 0 0 0 0 0 0 0 0 0 | 311 311 19 19 27 30 0 0 0 0 0 0 0 |
| | Average Number of Days from Initial Inspection Request (act. 110) to Closing Cases closed Average Number of Days from Initial Inspection Request (act. 110) to Initial Assessment (act. 107) / # of cases Average Number of Days from Initial Inspection Request (act. 110) to Initial Assessment (act. 107) / # of cases Average Number of Days from Initial Assessment (act. 107) to Title Search (act. N5) / # of cases Average Number of Days from Title Search (act. N5) to NOV Mailed (act.119) / # of cases Average Number of Days from NOV Mailed (act.119) to Hearing (act. 66/52B) / # of cases Average Number of Days from Hearing (act. 66/52B) to Case Closed / # of cases RESIDENTIAL NO INJUNCTION (COUNTY PROPERTIES) Average Number of Days from Initial Inspection Request (act. 110) to Closing Cases closed Average Number of Days from Initial Inspection Request (act. 110) to Closing Cases closed Average Number of Days from Initial Assessment (act. 107) to Title Search (act. N5) / # of cases Average Number of Days from Title Search (act. N5) to NOV Mailed (act.119) / # of cases Average Number of Days from NOV Mailed (act.119) to Hearing (act. 66/52B) / # of cases Average Number of Days from Hearing (act. 66/52B) to Case Closed / # of cases Average Number of Days from Hearing (act. 66/52B) to Case Closed / # of cases Average Number of Days from Hearing (act. 66/52B) to Case Closed / # of cases Average Number of Days from Initial Inspection Request (act. 110) to Closing Cases closed Average Number of Days from Initial Inspection Request (act. 110) to Closing Cases closed Average Number of Days from Initial Inspection Request (act. 110) to Closing Cases closed Average Number of Days from Initial Inspection Request (act. 110) to Initial Assessment (act. 110) / # of cases Average Number of Days from Initial Inspection Request (act. 110) to Initial Assessment (act. 107) / # of cases Average Number of Days from Initial Inspection Request (act. 110) to Initial Assessment (act. 107) / # of cases Average Nu | 144 656 6 10 42 90 508 Oct-2009 0 0 0 0 Oct-2009 0 0 0 0 0 0 0 0 0 0 0 0 0 0 0 | 0 | Nov-2009 0 638 12 9 41 110 465 Nov-2009 0 0 0 Nov-2009 0 0 0 0 0 0 0 0 0 0 0 0 0 0 0 0 0 | 3 3 3 3 3 3 3 3 0 0 0 0 0 0 0 | Dec-2009 0 747 7 29 40 148 549 Dec-2009 0 0 0 0 0 0 0 0 0 0 0 0 0 0 0 0 0 | 0 | Jan-2010 0 0 0 0 0 0 0 0 0 0 0 0 | 0 0 0 0 0 0 0 | Feb-2010 2 613 47 8 35 103 420 60 0 0 0 0 0 0 0 0 0 0 0 0 0 0 0 0 0 | 3 3 3 3 3 3 3 3 3 3 3 3 3 3 3 3 3 3 3 | 906 906 2294 2 2 22 40 75 0 0 0 0 0 0 0 0 0 0 0 0 0 0 0 0 0 0 | 1 2 3 3 0 0 0 0 0 0 0 0 0 0 0 0 0 0 0 0 0 | 1270 | 6 2 6 2258 5 2 7 15 2 78 6 2046 6 2046 0 0 0 0 0 0 0 0 0 0 0 0 0 0 0 0 0 0 0 | 3 3 3 2 1 1 1 2 2 3 3 3 1 1 1 1 1 1 1 1 | 0 1281 3 0 0 145 1083 Jun-2010 0 0 0 0 0 0 0 0 0 0 0 0 0 0 0 0 0 0 | 0 0 0 0 0 | 0 876 0 115 30 100 730 0 0 0 0 0 0 0 0 0 0 0 0 0 | 2 2 2 2 2 2 2 2 2 2 2 2 2 2 2 2 2 2 2 | 0 3 1205 3 1205 3 43 3 5 2 52 2 173 3 948 3 Aug-2010 0 0 0 0 0 0 0 0 0 0 0 0 0 0 0 0 0 0 | 0 891 25 27 32 144 663 Sep-201 0 0 0 0 0 0 | 3 3 3 3 3 3 3 3 3 3 3 3 3 3 3 3 3 3 3 | 364 1339 17 15 42 120 1109 YTD TOTAL 0 0 0 0 0 0 0 0 0 0 0 0 0 0 0 0 0 0 0 | 311 311 319 199 277 300 0 0 0 0 0 0 0 0 0 |





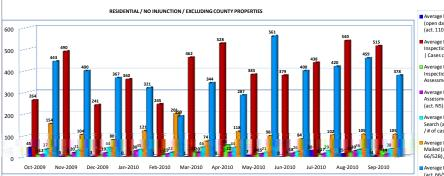
- Average Number of Days from Initial Inspection Request (act. 110) to Closing Cases closed
- Average Number of Days from Initial Inspection Request (act. 110) to Initial Assessment (act. 107) / # of cases
- Average Number of Days from Initial Assessment (act. 107) to Title Search (act. N5) / # of cases Average Number of Days from Title Search
- (act. N5) to NOV Mailed (act.119) / # of cases Average Number of Days from NOV Mailed
- (act.119) to Hearing (act. 66/52B) / # of cases
- Average Number of Days from Hearing (act. 66/52B) to Case Closed / # of cases





- Average Number of Days from Initial Inspection Request (act. 110) to Closing | Cases closed
- Average Number of Days from Initial Inspection Request (act. 110) to Initial Assessment (act. 107) / # of cases
- Average Number of Days from Initial Assessment (act. 107) to Title Search (act. N5) / # of cases
- Average Number of Days from Title Search (act. N5) to NOV Mailed (act.119) /# of cases
- Average Number of Days from NOV Mailed (act.119) to Hearing (act. 66/52B)/# of cases

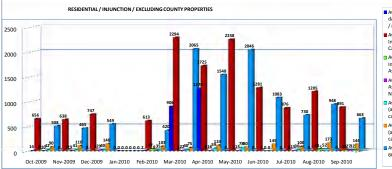




MONTHS

Average Number of Days from Intake (open date) to Initial Inspection Request (act. 110) / # of cases

- Average Number of Days from Initial Inspection Request (act. 110) to Closing
- Average Number of Days from Initial Inspection Request (act. 110) to Initial Assessment (act. 107) / # of cases
- Average Number of Days from Initial Assessment (act. 107) to Title Search (act. N5) / # of cases
- Average Number of Days from Title Search (act, N5) to NOV Mailed (act, 119)
- Average Number of Days from NOV Mailed (act.119) to Hearing (act. 66/52B) / # of cases
- Average Number of Days from Hearing (act. 66/52B) to Case Closed / # of cases



MONTHS

■ Average Number of Days from Intake (open date) to Initial Inspection Request (act. 110) /# of cases

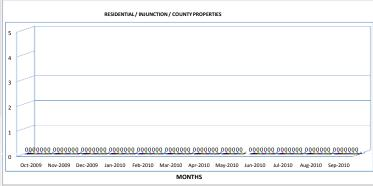
- Average Number of Days from Initial Inspection Request (act. 110) to Closing | Cases closed
- Average Number of Days from Initial Inspection Request (act. 110) to Initial Assessment (act. 107) / # of cases
- Average Number of Days from Initial Assessment (act. 107) to Title Search (act. N5) / # of cases
- Average Number of Days from Title Search (act, N5) to NOV Mailed (act, 119) / # of cases
- Average Number of Days from NOV Mailed (act.119) to Hearing (act. 66/52B) / # of
- Average Number of Days from Hearing (act. 66/52B) to Case Closed / # of cases

RESIDENTIAL / NO INJUNCTION / COUNTY PROPERTIES 0292929 029292 092929 092929 092929 092929 092929 092929 092929 092929 092929 092929 092929 092929 092929 092929 Oct-2009 Nov-2009 Dec-2009 Jan-2010 Feb-2010 Mar-2010 Apr-2010 May-2010 Jun-2010 Jul-2010 Aug-2010 Sep-2010 MONTHS

■ Average Number of Days from Intake (open date) to Initial Inspection Request (act. 110) / # of cases

- Average Number of Days from Initial Inspection Request (act. 110) to Closing | Cases closed
- Average Number of Days from Initial Inspection Request (act. 110) to Initial Assessment (act. 107) / # of cases
- Average Number of Days from Initial Assessment (act. 107) to Title Search (act. N5) / # of cases
- Average Number of Days from Title Search (act. N5) to NOV Mailed (act.119) /# of cases
- Average Number of Days from NOV Mailed (act.119) to Hearing (act. 66/52B)

Average Number of Days from Hearing (act. 66/52B) to Case Closed / # of cases



Average Number of Days from Intake (open / # of cases

- Average Number of Days from Initial Inspection Request (act. 110) to Closing | Cases closed
- Average Number of Days from Initial Inspection Request (act. 110) to Initial Assessment (act. 107) / # of cases
- Average Number of Days from Initial Assessment (act. 107) to Title Search (act. N5) / # of cases
- Average Number of Days from Title Search (act. N5) to NOV Mailed (act. 119) / # of
- Average Number of Days from NOV Mailed (act.119) to Hearing (act. 66/52B) / # of
- Average Number of Days from Hearing (act.